

curated collections



dline

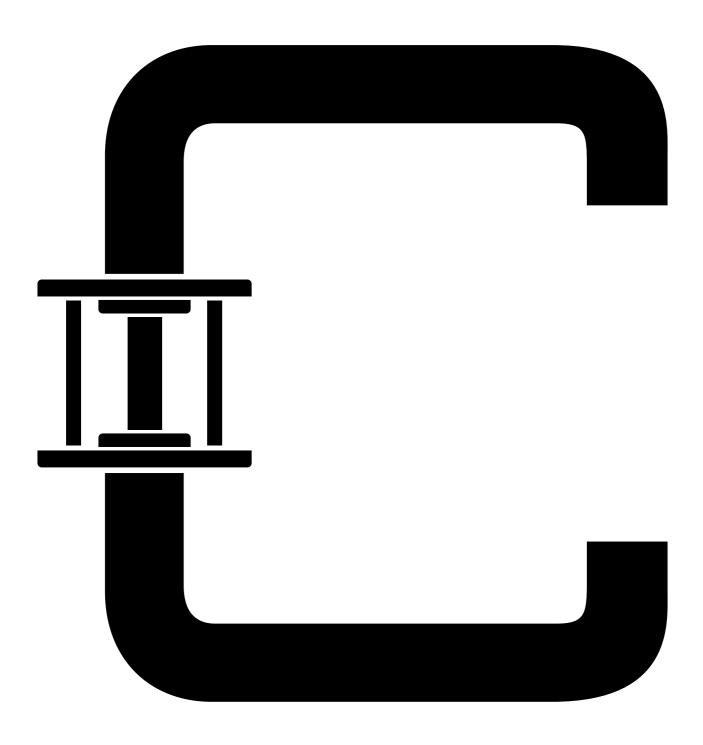


Item no.: 14181602016

Description:

Lever handle 19U, snap on cover, 8x8mm, CC30/38mm, 33-59mm Satin stainless steel AISI 316 Collection:

Arne Jacobsen



Often () the



finishing



touches,




() an afterthought



never





Curated collections

Content

Where to find us

06	Purpose
80	About d line
16	Enduring design
19	Enduring strength
20	Sustainability
22	Production
24	Craftsmanship
26	Sourcing
28	Our services
30	BIM – d line to download
31	Colours and finishes
36	d line collections
38	Qtoo collection
42	For washbasin
50	For shower and bathtub
64	Knud Holscher collection
69	Sanitary ware
72	Bathroom accessories
78	Dispensers and waste bins
82	Soap dispensers
84	Hand dryers
86	Barrier-free
90	Sanitary panels
101	Hardware
104	Lever handles and accessories
118	Roses and escutcheons
128	Thumb turns and toilet indicators
136	Pulls and accessories
148	Knob handles
152	Back plates
156	Locks and hinges
162	Door closers
164	Panic exit devices
166	Door stops
172	Window handles and accessories
176	Tools and fixing accessories
186	Arne Jacobsen collection
190	Hardware
204	Tom Dixon collection
210	Hardware
220	Maintenance guide

Projects

10	St. Catherine's College
32	Charlottetårnet
58	Private residence
94	Grace Farms
180	Cambridge Central Mosqu
198	SAS Royal Hotel
216	Brudey Sneakers Family

Published by: d line A/S, Jyllingevej 59, 2720 Copenhagen, Denmark, dline.com / Graphic design: Studio C / Typography: Neue Haas Grotesk / Photography: Monica Steffensen, Yellows, Norm Architects, MTJ studio, Frederik Lindstrøm, Julien Chamoux, Detail Studio, Tom Dixon / Printing: Clemenstrykkeriet

Curated collections

Our purpose:







We challenge you to make the sustainable, highly enduring choice.



that

d line is a leading Danish design brand that conceives and hand crafts enduring architectural hardware, sanitary ware and solutions for barrierfree living.

Design

endures


About d line

Since we began, we have believed that the best ideas respond to a need. This started in the 1960s when the Danish designer Knud Holscher was working under Arne Jacobsen on St. Catherine's College, Oxford. It was his need for a high-quality, coordinated line of stainless steel architectural products that led him to design one.

In 1971, those first products were launched as d line and included two lever handles - the Ø14mm U and L - whose perfect harmony came from sharply bent sections that maintained the radius of their cross sections. Since then, in new categories and through new design collaborations, we have continued to create enduring products. Since then we have also endeavoured to push beyond the boundaries of what we know in order to master what we don't, so that we can answer new, evolving needs.

As a result, the architects who choose our products do so because they are a simple, reliable, innovative, total solution to Holscher's original problem with St Catherine's College: a perfect toolkit of pieces for rooms that are effortlessly balanced in their practical details. To the spaces they occupy, they bring a sense of unity - they are often the finishing touches, yet they are never an afterthought.

d line: design that endures



ArchitectArne Jacobser

LocationOxford,
United Kingdom

Year 1962

Amenities

Lecture theatres Dining hall Library Music house Seminar rooms St. Catherine's College

After only two years at the studio of Arne Jacobsen, Knud Holscher was put in charge of St. Catherine's College. A project that would have a major impact on his career.










you think I find best" and so I did. And from then on we had a lot of dialogues that meant a great deal to me and to him" – Knud Holscher. Situated in the eastern part of Oxford, the modernist buildings feature repetitive schemes of windows broken up by concrete columns and floor-to-ceiling glass panels, combining modern materials such as brick, concrete, glass and metals. Stretched out in the landscape, the gardens surrounding the college grounds is an integral part of the architecture. The bell tower of the college stands tall above the low architecture of the campus, making it particularly visible.

St. Catherine's is one of the constituent colleges of the University of Oxford. Its minimal glass and concrete structure look just as beautiful today as it did at its opening in 1962. Jacobsen had a concrete wall in his backyard to which he referred when working on St. Catherine's: "This is what it should look like – smooth and slightly glossy".

"I remember having a conversation with Arne Jacobsen that turned things around in how we worked together. "draw what you find to be the best solution, and not what Everything was designed by Jacobsen. The chairs (the Swann, the model 3107, the high-back Oxford chairs) as well as lamps, cutlery, clocks. Even hooks and lever handles. However, Holscher struggled to find the latter. Going through stacks of brochures in search of the right solution, Holscher wondered why it seemed impossible to find a company that made a collection — a system — of architectural hardware in the same material and finish. That was the beginning of d line and what catapulted him into his successful career as an industrial designer.

St. Catherine's College






Concrete, brick, glass – the juxtaposition of details and texture at St. Catherine's College, Oxford.



Our approach to design is strong and pure. d line is designed by architects to meet architects' needs, so every solution that's been produced by us is meticulous in form, function, feel and construction, streamlined and without fuss, yet with a smooth tactility that asks to be handled.

Despite our products' timelessness, d line continues to innovate across design, engineering and technology towards new hardware, sanitary ware and barrier-free solutions that apply the same strong, pure design thinking that was behind Holscher's first two lever handles. In this way, each product in the d line range is a refinement and an evolution of those before it, while each brings something new to our ever-expanding collection.



Everything stems from our first designs and the bend in the handle. Remaining true to our roots, we continue the d line curved iconography through our designs for everything, from handles to hooks, door pulls to paper dispensers.



Enduring strength

Both internally and externally, every detail of every d line piece is rigorously tested for seamless functioning so that it endures. Then, assisted by the most cutting-edge machinery in our field, each is expertly crafted by hand. From the curve of a handle, to the locking mechanism in our sanitary panel system, to the 21 ball bearings that roll against each other behind our lever roses, we have always seen every component of every design as having equal importance in the creation of the whole.

This is why d line is known for being resistant to wear and tear – for never needing to be bought for a purpose more than once.

It's why architects who value sustainability repeatedly design them into their spaces. Because every click, catch, housing, panel and screw has been designed and tested to the highest technical standards – to be used, turned, touched, pulled, pushed, pressed, flipped and hung from, forever.

Curated collections



We place enormous value on our products' reputation for standing the test of time, because we believe that anything that's less than superb in its design and craftsmanship is simply a waste – not just of money but also of resources.

Sustainability

For too long people have unthinkingly bought things that can be thrown away or replaced. Now as conscious consumption becomes necessary, sustainability is an essential consideration in the way we live and the things we buy.

Long before sustainability became an issue of concern, d line made a promise that we would create things that are timeless in their design and enduring in their strength, so that they wouldn't need to be bought for a purpose more than once.

That promise was based on an ethos of designing every tiny detail to work seamlessly towards a perfect whole. It was based on unfussy, minimalist design that would never date. And it was based on the use of raw, resilient, acid-proof, non-corrosive AISI 316, as the strongest, most hard wearing steel for these types of purposes. Furthermore, in the production of stainless steel no chemicals are used, nor any contaminating surface treatments.


Today that commitment to sustainability exists as a 20-year guarantee on our products (with the exception of electronic). This commitment extends to responsible sourcing of our steel, to low-emission hand assembly and to a lean factory that never produces more than what is needed. The original d line promise continues to be carried through all that we do, just as it has been for over 50 years.

Our sustainability goals

We think that sustainability is a living thing, so we constantly strive to innovate across design, engineering and technology, seeing our offerings not so much as final results but as continuing evolutions.

By the middle of 2023 we are committed to the following goals in d line:

- EPD certifications and life-cycle assessments (LCA) on our top products.
- ISO 14001 certified production facilities.
- Increase our efforts within sustainable packaging and raw material.





Production

The human touch

Instead of relying on automated machines or computers, our products are made by people, meaning we can flex to meet any situation or requirement.

Our factory has many stations where tasks are carried out by hand using specialist machines, and where each product receives the specific attention it needs. To avoid scratching, for example, a mirror-polished lever will be carefully wrapped before being transported to the next station.

This human aspect of our production is in everything; from the way we craft different sizes of the same product completely differently, to the handling and double-checking of every item many times. Each piece is examined for perfection at every


point along its hand production, as well as being extensively inspected at the final step of its assembly. In this way, quality control of everything we make is the responsibility of everyone involved in the making.

The LEAN approach

We want our production to be swift and lean, because we know the value of short lead times – yet we're mindful always of achieving precision as well as speed, because we never want to make mistakes.

Being lean in our production is also about minimising waste and consumption, because our credentials in sustainability are incredibly important to us. Overall, our approach is one of constant tweaking in order to achieve and maintain the perfect balance between all these aspects.





Craftsmanship

Tube cutting, welding, bending, grinding, polishing, assembly and packing - all of these stages of our production are undertaken by people, with the help of specialized machines, and each is carried out by one person before being passed on to the next.

Though many d line products can be classed as industrial in both their design and their look, none of them are industrially made. They are hand crafted in our factory

industrially made. They are h by our dedicated specialists.

These tasks are truly specialized. To achieve each tiny detail in a d line product, for example, special stamping and cutting tools have been developed just to create that single element. Meanwhile, to execute the grinding and polishing that results in our signature d line satin finish, a product is gently held by hand against a spinning wheel at specific angles and with equal pressure applied to every millimetre of the whole. This is carried out as four different steps before the product is wrapped for transportation to the next station.

Labour-intensive processes such as these are critical for the achievement of precision and perfection. We think they're worth it because the resulting products are truly enduring.

After our pieces are carefully crafted, they are packed and shipped in cardboard boxes made from recycled and recyclable cardboard. We purchase our boxes locally, not only from a subsidiarity principle to avoid unnecessary transport, but also to support our local communities and businesses.

Curated collections

How d line acquires our steel has been carefully thought through, from sourcing to processing, right through to scraps.

Sourcing, processing and recycling

We purchase our steel locally, because it conforms with our high quality standards and is in close proximity to our production facility.

We buy only steel for the need we have, and keep just enough in reserve to react quickly if an urgent order comes in. This is not only because we don't want to be responsible for mining and producing steel that's not needed, it's also to avoid the emissions that powering a large-scale storage facility demands.

We also don't want our production failures to account for waste, so our waste minimisation goals include a keen focus on getting our production absolutely perfect each time. This focus means that these types of scraps only account for about 0.3 per cent or our entire production – and we're working to reduce even this small number all the time. When we have used the steel for the purpose we bought it for, we ensure nothing is thrown away. All our metal scraps are carefully sorted and 100 per cent recycled, as a way to repurpose, reuse and aviod unnessecary waste.



Our services

We offer services such as:

Project consultation. Scheduling. On site representation. CPD's. Lunch and Learns. UK/EU specifications. Budget controlling. 20-year product guarantee. Samples upon request.

All our products are tested and certified to the latest industry standards including:

EN 1906 lever handles / EN 1634 comprehensive fire test / DIN 18273 fire test f/ levers / EN 1125 panic exit devices / EN 179 panic exit devices / EN 12182 barrier-free / EN 12209 locks / BS:EN standards Certifire & CE marking / Wras reg4 taps and showers / ASME A112.18.1 taps and showers / NSF/ANSI 61 taps and showers / CSA B125.1 taps and showers / WaterMark taps and showers / WELS taps and showers / SINTEF taps and showers

BIM – d line to download

Greater collaboration, informed decisionmaking, easier project management and faster construction



The benefits of Building Information Modelling (BIM) are many, which is why we've invested in this innovative technology to make the top 300 d line products available for architects to download.


Accessible via our website as .dwg, .ifc and .rfa files ready to insert into drawings created in programmes such as Revit or ARCHICAD, these BIM files provide designers with up-to-date, technically relevant information, all at a click.

Links to each product's downloadable BIM file are found under the 'item details' of a product page's 'product information' section. When a BIM file is downloaded and placed, the corresponding product – complete with item number – can be specified for entire builds right from the drawing. The result? Seamlessly created product lists without the need for cross-referencing, all of which eases communication with on-site teams.

All products in this catalogue marked with the BIM icon, will have a downloadable BIM-object available on dline.com.

Some of our objects have also gone live on the NBS National BIM Library. Visit thenbs.com.

Colours and finishes



Solid metals


AISI 316 stainless steel and brass have long been our metals of choice, because they never date and meet our exacting quality standards. Grinding and polishing are what create our signature d line satin finish. For our method, a product is gently held by hand against a spinning wheel at specific angles, and with equal pressure applied to every millimetre of the whole. This is carried out as four different steps.

Choose between steel and brass in either satin or polished finish. For items not available in solid brass, we recommend PVD brass.

PVD finishes

Physical vapour deposition (PVD) creates an extremely high-quality, high-durability finish when applied to stainless steel. With it we can now create our pieces in a brushed satin or a polished finish, in Copper, Charcoal and Brass. This treatment allows for our AISI 316 stainless steel to take on a new metallic hue, while staying resistant to the humidity and cleaning materials typical to bathrooms. Besides our 20-year product guarantee, we offer a 5-year guarantee on the PVD finish.

Included in our portfolio are also modern palettes of pure, matt silk powder coated RAL colours. To explore all our colours or to find specific colour item numbers, please visit dline.com.



Architect Lundgaard & Tranberg

LocationCopenhagen

Copenhage Denmark

2019


Amenities

Hotel apartments Fitness room Swimming pool Conference facilities Restaurant Courtyard Charlottetårnet

Dark finishes such as this are more traditionally used in partnership with deep wall colours or rich, muted woods such as smoked oak. But as the bathrooms at Charlottetårnet show, when set within a soft, light palette, they become sharp, elegant accents.









In the first phase of their plans for Charlottehaven (or Charlotte Garden) a 178-rental-apartment development on Strandboulevarden in Østerbro, Copenhagen – Lundgaard & Tranberg Architects exhibited great deftness in their treatment of both light and shadow, and texture and detail. So, it was natural that these interplays should continue into the project's second phase: 37 furnished hotel apartments known as Charlottetårnet (or Charlotte Tower).

A perfect example of these two interplays is seen in the hotel's light-yet-warm bathrooms, which are characterised by creamy-hued floor-to-ceiling terrazzo surfaces punctuated by d line sanitary pieces in PVD Charcoal. PVD was considered a perfect finish for the pieces destined for Charlottetårnet – where rooms are repeat-

edly turned over to welcome new guests

– because of its resistance to the harsh,
abrasive chemicals required to optimise
bathroom hygiene.

Indeed, Lundgaard & Tranberg Architects

considered it to be so effective that, having originally specified a toilet brush, toilet roll holder and towel rails in this dark, resilient expression, they returned to order d line 16L Lever handles in PVD Charcoal to match. The levers have been integrated into a smart system by VinCard known as 'Essense', so that hotel guests can access their rooms via a digital access key on their smartphone or watch.

Charlottetårnet




36

P. 42 For sinkP. 50 For shower and bathtub

The Qtoo Collection was launched in 2020, to further leverage d line's ability to achieve complete cohesion within architect-designed spaces. The collection brings to the market 100% recyclable stainless steel taps and shower fixtures, which share our precision-designed, minimalist aesthetic.

Qtoo Sollection







Qtoo makes use of marine-quality, non-corrosive AISI 316 stainless steel favoured by d line, utilising steel for both its internal and external parts.

Precision, minimalistic and innovative

Created through an established collaboration with Danish design studio Hans Thyge & Co., each Qtoo piece blends a simple silhouette with innovative ideas, balancing soft, feminine shapes with perfectly composed geometric lines.

The Qtoo pieces are available in brushed and polished stainless steel, as well as matt black, brass, copper and charcoal. With these same finishes applicable to our sanitary ware by Knud Holscher, this means a more comprehensive range across the d line bathroom category.

Sustainable thinking

All materials within a Qtoo product are 100% recyclable. Stainless steel is favoured because the amount of heavy metals are also much lower in stainless steel, when compared to normal chrome products. Simultaneously, in the production of stainless steel no chemicals are used, nor any contaminating surface treatments.

The Qtoo products further utilizes integrated air mixers as standard to reduce water consumption. The products are CSA certified and conform to California Code, which mean that our products live up to strict water saving standards.

Healthy drinking

Qtoo products also prioritise health, promising extraordinarily clean water from every tap, each of which is lead-free, allergy-friendly and GDV- and NSF/ANS161-certified, to ensure lower levels of heavy metals in water. Each also comes with a 20-year guarantee and is leakage-tested at 15 bar.

QS3200-340WM

Built-in two-way shower set in satin stainless steel.

Curated collections

Unit:

1pcs

1pcs

washbasin

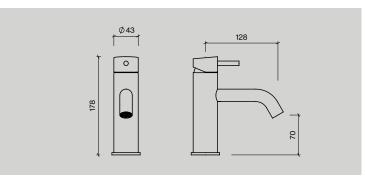
Whether counter- or wall-mounted, the Qtoo Collection washbasin taps are all about balanced proportions. Each minimalist tap is operated with a single lever that moves softly to turn the water on, and manoeuvres just as seamlessly to adjust temperature or flow.

As with any Qtoo wall mounted piece, our taps come with pioneering multi-adjustable built-in units for safe and easy installation.

Staying true to the Qtoo sustainability principles, all stainless steel parts are 100% recyclable and comes with a 20-year guarantee.

Single lever tap





QT1150P

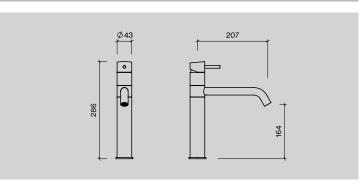
F/counter top, satin stainless steel F/counter top, polished stainless steel Unit: Item no.: 1pcs QT1200M QT1200P

F/counter top, w/ swivel spout, satin stainless steel

F/counter top, w/ swivel spout, polished stainless steel

Kitchen tap

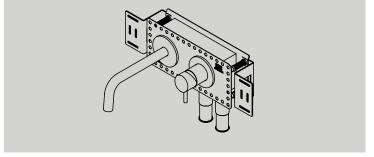




QT2100M

F/counter top, w/swivel spout, satin stainless steel F/counter top, w/ swivel spout, polished stainless steel Built-in tap, 190mm spout - complete set





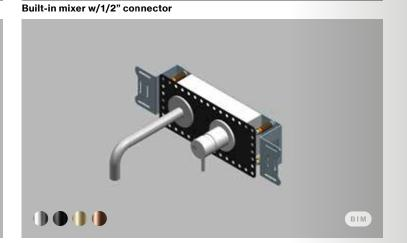
Item no.: QT3100-190SM QT3100-190SP

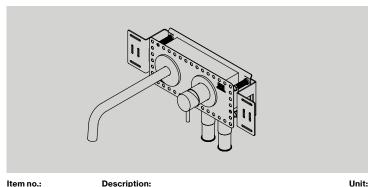
1pcs

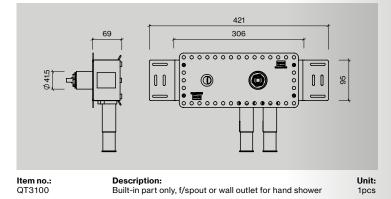
Description: Ø80mm rose, wall mounted incl. built-in part, satin stainless steel
Ø80mm rose, wall mounted incl. built-in part, polished stainless steel

1set

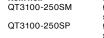
Built-in tap, 250mm spout - complete set





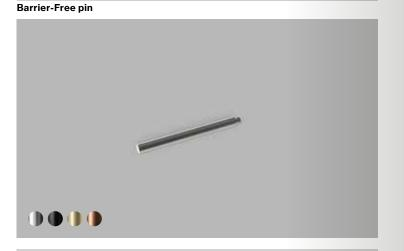


1pcs



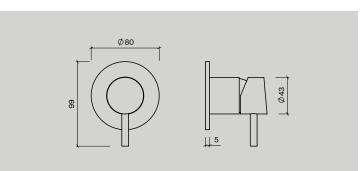
Description: Ø80mm rose, wall mounted incl built-in part, satin 1set stainless steel Ø80mm rose, wall mounted incl built-in part, polished 1set stainless steel

QT3100



Control f/wall mounted mixer





Item no.: QA2180M QA2180P **Description:**Ø80mm rose, satin stainless steel
Ø80mm rose, polished stainless steel

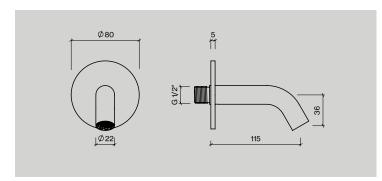
44

Unit: 1pcs 1pcs

Item no.: QR0090M QR0090P **Description:**F/mixers & counter top taps, 90mm, satin stainless steel
F/mixers & counter top taps, 90mm, Polished stainless steel

Spout, 115mm

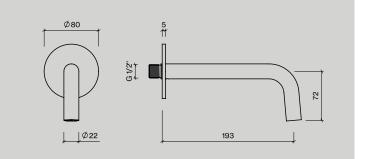






Spout, 190mm



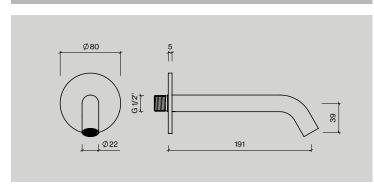


Item no.: QA3180M QA3180P **Description:** Ø80mm rose, satin stainless steel Ø80mm rose, polished stainless steel

1pcs

Spout, 191mm





Item no.: QA3380M QA3380P **Description:** Ø80mm rose, satin stainless steel Ø80mm rose, polished stainless steel

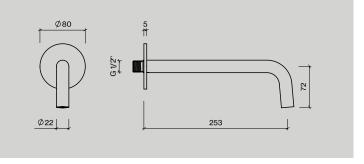
Spout, 250mm

Unit:

1pcs 1pcs

1pcs 1pcs





Item no.: QA3280M QA3280P **Description:**Ø80mm rose, satin stainless steel
Ø80mm rose, polished stainless steel

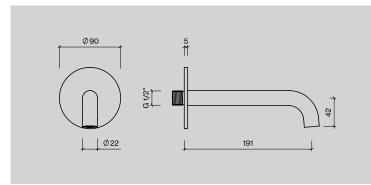
1pcs 1pcs

Curated collections / Washbasin

1pcs 1pcs







Description: Ø90mm rose, wall mounted, satin stainless steel Ø90mm rose, wall mounted, polished stainless steel

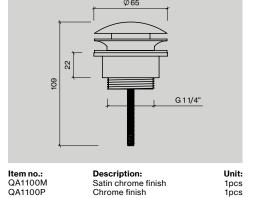
Item no.: QST3290M QST3290P

Premix flexbox f/sensor tap

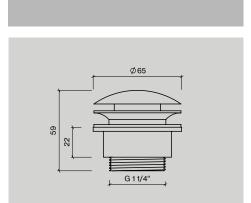
Description: Ø90mm rose, wall mounted, satin stainless steel Ø90mm rose, wall mounted, polished stainless steel

G 1/2" [[

Item no.: QS3400



Chrome finish



Description: Satin chrome finish Chrome finish

Item no.:

QA1200M QA1200P



G 1 1/4"

Description: Satin stainless steel

Polished stainless steel

Description: 69x126mm,

stainless steel

Built-in part 1/2" f/spout, wall outlet & shower arm



Waste push-open





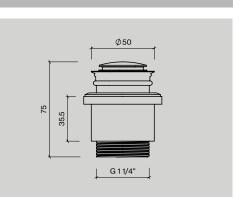


1pcs

1pcs

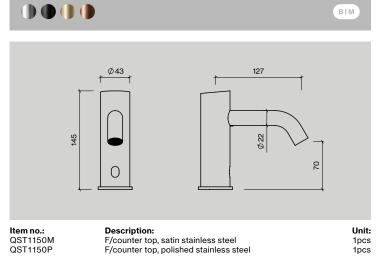
1pcs

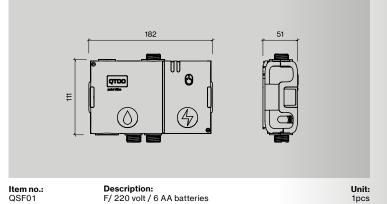
QA1250P

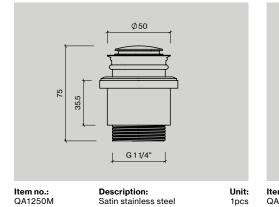












Polished stainless steel

1pcs

QA1400P

Description: Satin chrome finish Chrome finish

Item no.: QST3190M QST3190P

Sensor tap

Item no.: QA1150M QA1150P

1pcs



QST3290M Built-in sensor tap in PVD Charcoal

Realised in AISI 316 stainless steel, these are already-loved pieces from our Qtoo collection of wall hung and counter top taps, that have been given new functionality and an amplified hygiene factor by being fitted with motionactivated technology. The result? A clean look with cleaner functionality.

For shower and bathtub

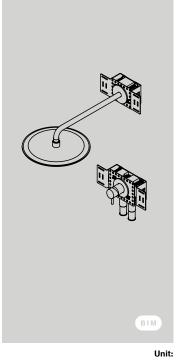
The Qtoo Collection shower and bathtub system of showerheads, spouts and control unit combinations are for mixing and matching to personal taste and need. Each element of the system is perfectly minimal, with every detail precision-designed around function.

The collection is designed to be wallmounted and built in the wall. The control units operate the water and flow, and adjust the temperature, with an optional thermostat that offers smart antiscald function to safeguard families with children.

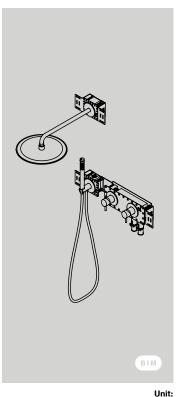
- Built-in depth: 69 mm
- 400 mm projection
- Rose diameter: 90 mm
- Flow rate limited to max. 5.7lpm
- Spare flow regulator included 9.5lpm
- Anti lime scale
- Lead free compliant

Built-in shower set









QS3100-340WM QS3100-340WP

Description: W/300mm head shower, satin stainless steel W/300mm head shower, polished stainless steel

QS3200-340WM QS3200-340WP

W/300mm head shower & hand shower, satin stainless steel W/300mm head shower & hand shower, polished stainless steel

Built-in two-way thermostat shower set



QS3300-340WM QS3300-340WP

Description:W/300mm head shower & hand shower, satin stainless steel W/300mm head shower & hand shower, polished stainless steel

Built-in two-way bathtub set

Built-in two-way shower set

WEED | 6880




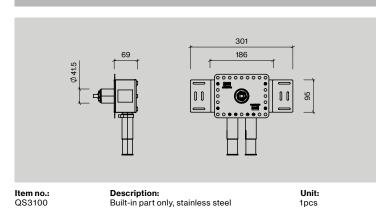


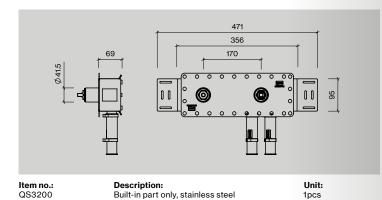
Item no.: QS3200-190SM QS3200-190SP

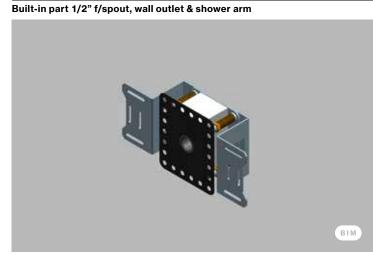
Description:W/190mm spout & hand shower, satin stainless steel W/190mm spout & hand shower, polished stainless steel

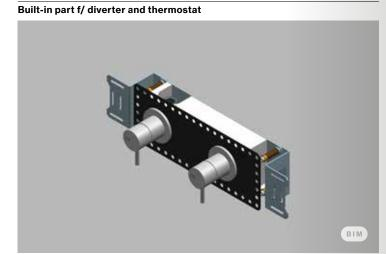
Built-in part f/ mixer

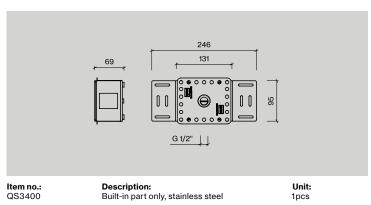




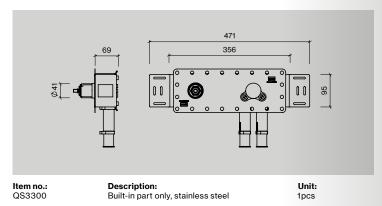







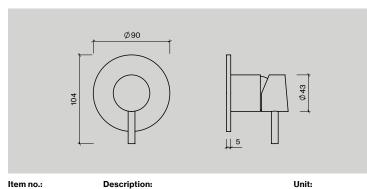


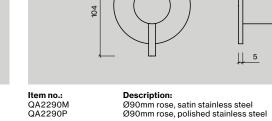
52



Control f/wall mounted mixer








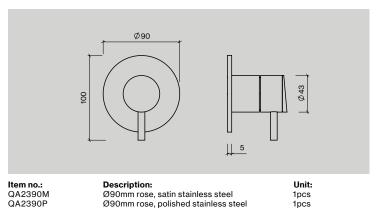
Control f/wall mounted diverter



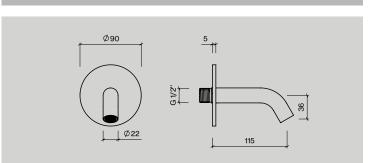








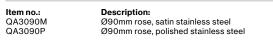




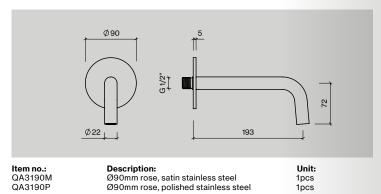
1pcs

1pcs

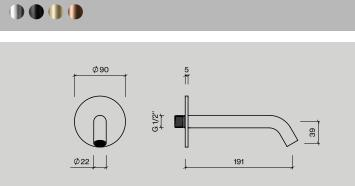
1pcs






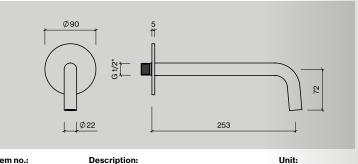






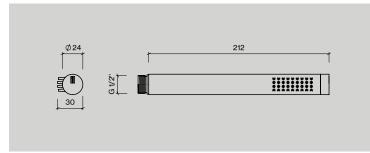
Item no.: QA3390M QA3390P **Description:**Ø90mm rose, satin stainless steel
Ø90mm rose, polished stainless steel





Description:Ø90mm rose, satin stainless steel
Ø90mm rose, polished stainless steel Item no.: QA3290M QA3290P 1pcs



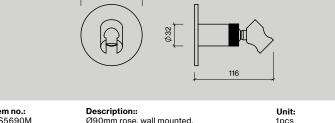


Unit:

1pcs

1pcs 1pcs

Item no.: QS5320M QS5320P Description: Ø24mm, satin stainless steel Ø24mm, polished stainless steel

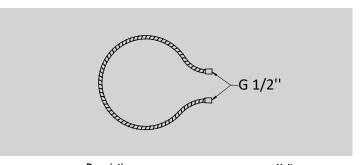


Description:: Ø90mm rose, wall mounted, satin stainless steel QS5690M QS5690P Ø90mm rose, wall mounted, polished stainless steell

1pcs


Shower hose

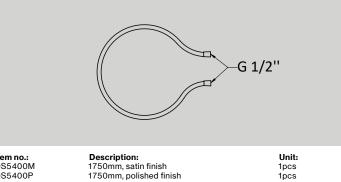




Item no.: QS5410M QS5410P **Description:** 1750mm, satin finish 1750mm, polished finish Shower hose w/ silicone cover

Hand shower holder



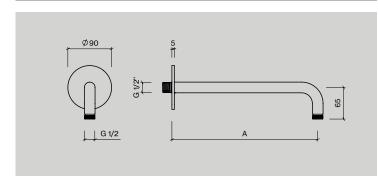


Item no.: QS5400M QS5400P

Description: 1750mm, satin finish 1750mm, polished finish

1pcs





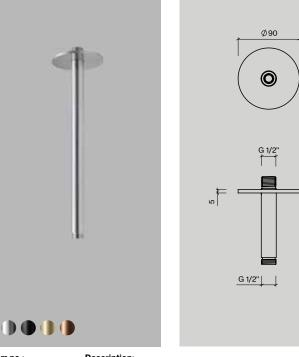
Item no.: QS5279M QS5279P QS5289M QS5289P

Description: 300mm(A), satin stainless steel 300mm(A), polished stainless steel 400mm(A), satin stainless steel 400mm(A), polished stainless steel

1pcs 1pcs 1pcs 1pcs

QS5239M QS5239P

Shower arm f/ceiling

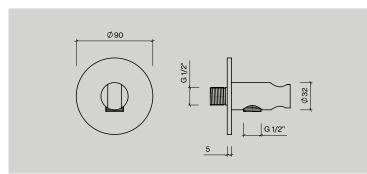


Item no.: QS5209M QS5209P QS5219M QS5219P QS5229M QS5229P

Description:
100mm(A), Ø90mm rose, satin stainless steel
100mm(A), Ø90mm rose, polished stainless steel
200mm(A), Ø90mm rose, satin stainless steel
200mm(A), Ø90mm rose, polished stainless steel
300mm(A), Ø90mm rose, satin stainless steel
300mm(A), Ø90mm rose, polished stainless steel
400mm(A), Ø90mm rose, polished stainless steel
400mm(A), Ø90mm rose, polished stainless steel

Wall outlet f/hand shower





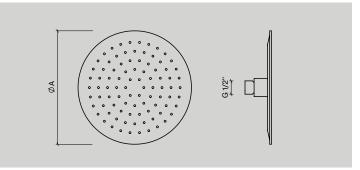
Item no.: QS5590M QS5590P

56

Description:Ø90mm rose, satin stainless steel
Ø90mm rose, polished stainless steel

Shower head





Item no.: QS5100M QS5100P QS5110M QS5110P 1pcs

Description: Ø200mm(A), satin stainless steel Ø200mm(A), polished stainless steel Ø300mm(A), satin stainless steel Ø300mm(A), polished stainless steel

Unit: 1pcs 1pcs 1pcs 1pcs





Interior designer Emil Thorup

Location Klampenbor

Year 2021

AmenitiesPrivate residence

Private residence

Curated collections Curated collections Curated collections

e — Qtoo colle

Project:

In an exclusive villa in Klampenborg just outside Copenhagen, this astonishing bathroom has been gently renovated by Danish Interior Designer Emil Thorup.









Private residence

It is Scandinavian minimalism at its best; the natural stone and the light oak leads the mind to the raw materials that exists within the nordic nature. The bathtub set and the built-in tap from the Qtoo collection is in perfect harmony with the alluring, oval bathtub and the egg-shaped washbasin.




Image left: QS3200-190SM Built-in two-way bathtub set

Image right: a pair of QT3100-190SM Built-in tap, 190mm spout



P. 69 Sanitary Ware P. 101 Hardware "Architects have a mind for unity. In terms of design, coherence is the word; the series forms a unity in concert with the architecture"

- Knud Holscher

Knud Holscher









been part of d line from the beginning, conceiving our first coordinated d line of architectural hardware in 1971 as 'modest design that is designed to last'. Danish architect and industrial designer Knud Holscher has

Functionality, simplicity and quality

Holscher graduated from the Royal Danish Academy of Fine Arts School of Architecture in 1957, having studied under Arne Jacobsen. Only three years later, he found himself working for his professor on St. Catherine's College, Oxford, and thumbing through stacks of brochures to piece together its finishing touches.

As a result of this frustrating exercise, Holscher came to design a series of award-winning, minimalist architectural hardware for d line, starting with the iconic U and L levers, whose characteristic bend would influence the entire product range. This also marked the first time AISI 316 stainless steel was used for hardware, and with it Holscher and d line pioneered the category's first truly enduring products.

Having established Knud Holscher Design in Copenhagen in 1995, Holscher has since worked with a team that includes his architect son, Rasmus, and that designs everything from future-proof buildings like Copenhagen's Kastrup Airport, to future-proof hardware for d line.

Holscher has won over awards for his designs, including several iF Design Awards that recognise design excellence and date back as far as 1978 and those first lever handles and doorstops for d line, many of which are exhibited at the Design Museum Denmark in Copenhagen.

Curated collections



Sanitary ware



- P. 72 Bathroom accessories
- P. 78 Dispensers and waste bins
- P. 82 Soap dispensers P. 84 Hand dryers
- P. 86 Barrier-free
- P. 90 Sanitary panels

Curated collections Curated collections / Sanitary ware





Dispensers and bins, bathroom accessories, touchless options and barrier-free solutions make up the range, which sits as comfortably in the interior design of private homes as in high-functioning, high-traffic public buildings.

Wherever they appear, our sanitary products can be flexibly combined yet always provide the same uniform impression. In their technical design, installation and maintenance are key focuses, to meet the need for impeccable hygiene no matter how long they live in a space.

For the panel system, elements are combined within a single frame. Combinations can be placed horizontally side-by-side in their own frame, or vertically according to the wishes of the architect. Installation of the system, pioneered over years of technical design development, takes a maximum of 20 minutes and its one-point locking mechanism allows for cleaning and refilling every module at the turn of a single key.

Simple and modular, the d line sanitary range's AISI 316 rust-resistant, non-corrosive, marine quality steel stands up to the high humidity levels of the bathroom, while its subtle curved edges and functional circular hole details are a nod to the bend in our first ever products, the L and U lever handles.

Curated collections / Sanitary ware Curated collections / Sanitary ware 71

BIM

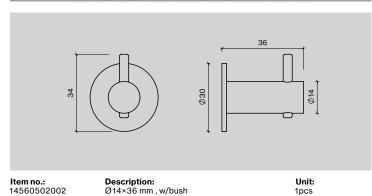
Bathroom accessories

Like so many of our pieces, the bathroom accessories are characerised both by straight angles and round detailing. Each piece robustly stands up to humidity, cleaning products and years of use.

That sense of timelessness sums up our products and how their design is enduring. Because they're minimal and clean-lined enough to fit anywhere – whether a palace privy or a modern-day personal sanctuary.

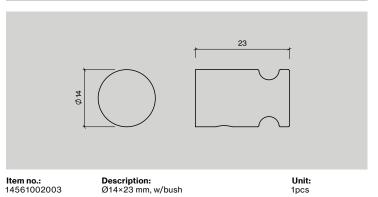
Coat hook w/pin Ø14





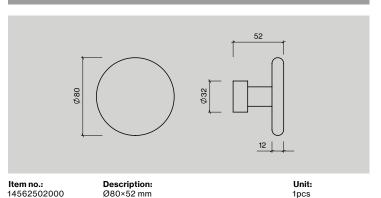


Coat hook Ø14



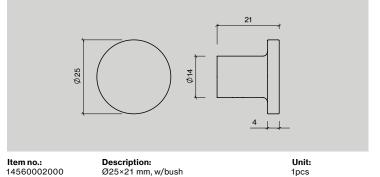




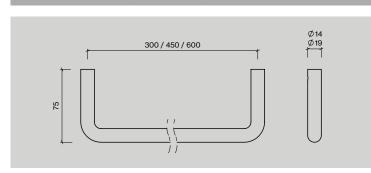


Coat hook Ø25





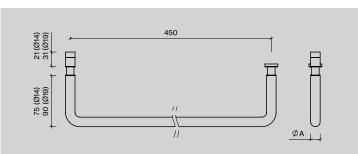
Towel rail



Item no.:	Description:	Unit:
14705002305	Ø14 mm, cc 300 mm	1pcs
14705002453	Ø14 mm, cc 450 mm	1pcs
14705002658	Ø14 mm, cc 600 mm	1pcs
14705202304	Ø19 mm, cc 300 mm	1pcs
14705202452	Ø19 mm, cc 450 mm	1pcs
14705202657	Ø19 mm, cc 600 mm	1pcs
14425002008	Utensile hook f/Ø19mm towel rail, Ø6×60 mm	1pcs

Shower door set



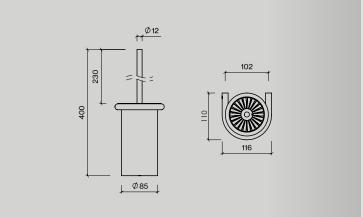


 Item no.:
 Description:
 Item no.:

 14705002450
 Shower door pull Ø14×450 mm, w/door stop

 14705202450
 Shower door pull Ø19×450 mm, w/door stop





 Item no.:
 Description:
 Unit:

 14706102100
 Complete set, w/grey brush
 1pcs

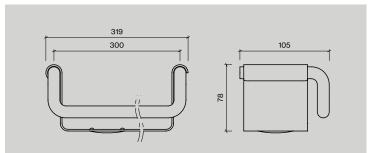
 14706102102
 Theft proof, complete set, w/grey brush
 1pcs

 14706125134
 Spare part: Grey brush incl. insert
 1pcs

 14706102020
 Spare part: Toilet brush handle, satin stainless steel
 1pcs

Shampoo shelf





Item no.: 14703102302 14702902305

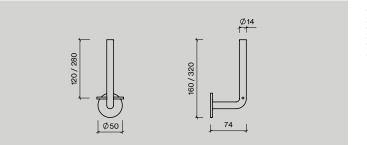
14703002308

Description:
Ø14 mm, 319×78×75 mm, w/stainless steel
shelf, theft proof
Ø14 mm, 319×78×75 mm, w/white shelf
Ø14 mm, 319×78×75 mm, w/black shelf

Unit: Item no.:
1pcs 14706202010
1pcs
1pcs
1pcs

Spare toilet roll holder





 Description:
 Unit:

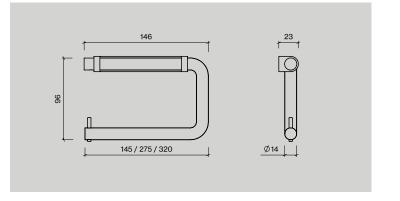
 Ø14 mm, 72×160 mm, w/ snap on cover
 1pcs

 Ø14mm, 72×320 mm, w/ snap on cover
 1pcs

Toilet roll holder

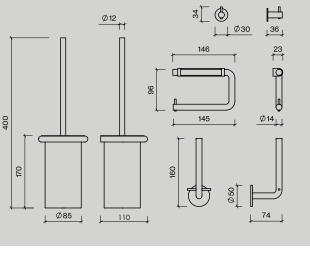


tem no.:	Description:	Unit:
4705602242	Ø14 mm, 145×96 mm, w/stainless steel glass blasted bracket	1pcs
4705602243	Ø14 mm, 145×96 mm, w/satin stainless steel bracket	1pcs
4705502140	Ø14 mm, 145×96 mm, w/white bracket	1pcs
4705602141	Ø14 mm, 145×96 mm, w/black bracket	1pcs
4705602250	Cover plate f/145×96 mm toilet roll holder, satin stainless steel	1pcs
4705702270	Ø14 mm, 275×96 mm, w/white bracket	1pcs
4705702320	Ø14 mm, 320×96 mm, w/white bracket	1pcs
4705802271	Ø14 mm, 275×96 mm, w/black bracket	1pcs
4705802328	Ø14 mm, 320×96 mm, w/black bracket	1pcs
4705902272	Ø14 mm, 275×96 mm, w/stainless steel glass blasted bracket	1pcs
4705902325	Ø14 mm, 320×96 mm, w/stainless steel glass blasted bracket	1pcs
4705902273	Ø14 mm, 275×96 mm, w/satin stainless steel bracket	1pcs
4705902323	Ø14 mm, 320×96 mm, w/satin stainless steel bracket	1pcs



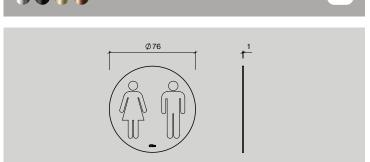
Unit: 1set









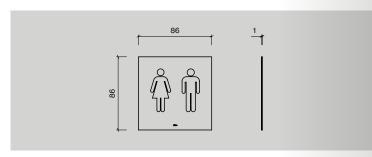


item no.:	Descripti
14379702358	Unisex, st
14379702354	Female, s
14379702350	Male, stai
14379702370	Disabled.

tainless steel, Ø76 mm stainless steel, Ø76 mm ainless steel, Ø76 mm , stainless steel, Ø76 mm

Square pictogram 86×86 mm





Item no.:	
14379702359	
14379702355	
14379702351	
14379702371	

1pcs 1pcs 1pcs

1pcs

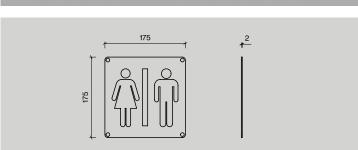
Unit: 1pcs 1pcs 1pcs 1pcs

Description: Unisex, stainless steel, 86×86 mm Female, stainless steel, 86×86 mm Male, stainless steel, 86×86 mm Disabled, stainless steel, 86×86 mm

1pcs 1pcs 1pcs 1pcs

Square pictogram 175×175 mm



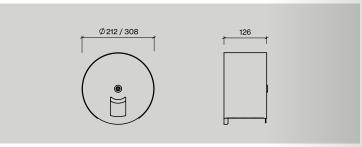


Item no.: 14377702035 14377702019 14377702027 14377702043

Description: Unisex, stainless steel, 175×175 mm Female, stainless steel, 175×175 mm Male, stainless steel, 175×175 mm Disabled, stainless steel, 175×175 mm

Maxi toilet roll holder





Item no.: 14708602001 14708702002 14708602200 14708702201



Bathroom set

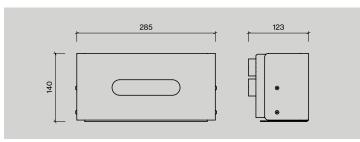
Dispensers and waste bins

Every piece of our modular dispensers and waste bins features curved edges and hole details a nod to the original bend in the L lever handle that d line is renowned for.

But because our design is not about decorative details, the hole of course has a practical purpose: it's an indicator of when supplies of whatever the piece is holding are running low.

Tissue dispenser

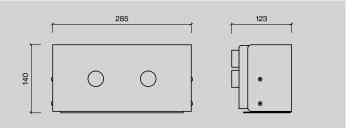




14709102000 14709100000 Wall mounted, 285×140×123 mm Spare part: paper f/tissue dispenser 1pcs 1 box of 40pcs w/100 tissues each

Sanitary bag dispenser



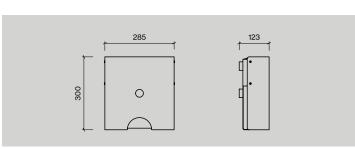


Item no.: 14709502000 14709500000

Wall mounted, 285×140×123 mm Spare part: hygiene plastic bags f/ sanitary 1pcs 25 boxes of 50

Paper towel dispenser



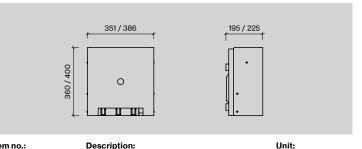


Item no.: 14708002005 14708002004 14708000000 Wall mounted, w/ lid, 285×300×123 mm
Wall mounted, w/o lid, 285×300×123 mm Spare part: paper f/paper towel dispenser, 2 layers interfolded

1pcs 1pcs 1pcs

Touchless paper dispenser






Item no.: 14708102000 14708102200 14708100002 14708100001

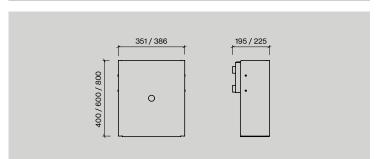
Wall mounted, Small, f/ paper Ø140 mm Wall mounted, Large, f/ paper Ø200 mm Spare part: paper f/ touchless paper dispenser, Small, Ø140 mm Spare part: paper f/ touchless paper dispenser, Large, Ø200 mm

1pcs 1pcs 10pcs 6pcs

78

Waste bin f/ touchless paper dispenser



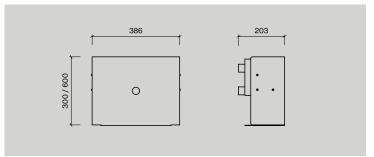


Item no.: 14709702010 14709702110 14709702210

Description:Wall mounted, w/lid, 351×400×195 mm, 20 ltr.
Wall mounted, w/lid, 386×600×225 mm, 45 ltr.
Wall mounted, w/lid, 386×800×225 mm, 60 ltr.

Waste bin, Large





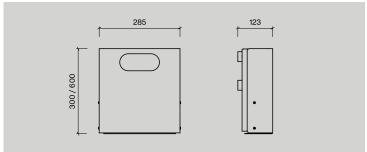
Item no.: 14708502201 14708502301 14708502308 1pcs 1pcs 1pcs

Description:
Wall mounted, w/o lid, 386×300×203 mm, 17 ltr.
Wall mounted, w/o lid, 386×600×203 mm, 40 ltr.
Wall mounted, w/ lid, 386×600×203 mm, 40 ltr.

Unit: 1pcs 1pcs 1pcs

Waste bin, Small





80

Item no.: 14709702000 14709702100 14709702200 14709702201

Description:
Wall mounted, w/oblong hole, 285×300×123 mm, 15 ltr.
Wall mounted, w/round hole, 285×300×123 mm, 15 ltr.
Wall mounted, w/oblong hole, 285×600×123 mm, 30 ltr.
Wall mounted, w/round hole, 285×600×123 mm, 30 ltr.

1pcs 1pcs 1pcs



Soap dispensers

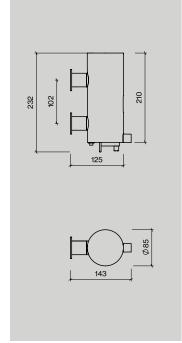
Our line of sanitary ware by Knud Holscher is a cohesive group of products in AISI 316 stainless steel, to mix, match and assign various jobs to.

The soap dispensers, traditionally used by bathroom sinks, can also be lined up and wall-mounted in the shower for shampoo, conditioner and shower gel, for a clean, bottle-free bathroom aesthetic.

Our new Touchless soap dispensers by Knud Holscher merges technology with heritage. Realised in AISI 316 stainless steel, these are already-loved pieces from our sanitary ware line, that have been given new functionality and an amplified hygiene factor by being fitted with motion-activated technology. The result? A clean look with cleaner functionality.

Soap dispenser Ø85





Item no.: 14704502011 14704502012 14704502013 14704502014 14704526001 14704526003 Description:
Wall mounted, 350ml, w/ indicator, f/soap
Wall mounted, 350ml, w/o indicator, f/soap
Wall mounted, 350ml, w/ indicator, f/foam
Wall mounted, 350ml, w/o indicator, f/foam
Spare part: soap container f/ Ø85 mm, f/ soap & disinfectant
Spare part: soap container f/ Ø85 mm, f/ foam

Free-standing touchless dispenser f/disinfection





 Item no.:
 Descrip

 14704602000
 Wall mod

 14704602010
 Wall mod

 14704602020
 Wall mod

 14704602030
 Wall mod

Description:
Wall mounted, f/soap
Wall mounted, f/disinfection
Wall mounted, f/lotion
Wall mounted, f/ foam

201

Features: 800ml refillable container. Battery or mains powered. AC/DC adapter details: Input: 100-240V, 50/60Hz, 0.5A Output: 6V, 1.0A 107 0 0 0 0 0 0 0 0 1280

Item no.: 14704602040

1pcs

1pcs

1pcs

Description: Free-standing, 800ml, f/ disinfection

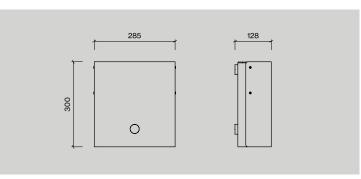
Reatures:
800ml refillablecontainer.
Battery or mains powered.
AC/DC adapterdetails:
Input: 100-240V, 50/60Hz, 0.5A
Output: 6V, 1.0A

Init: pcs

Our series of cohesive, modular architectural hand dryers designed by Knud Holscher continues the d line curved iconography, with rounded edges and functional hole detailing, yet they also embrace the latest innovations in motion-sensor technology.

Hand dryer w/ round details

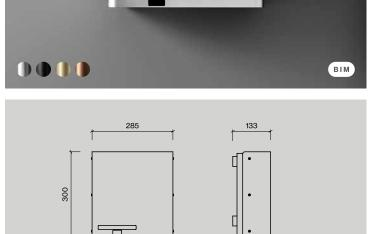




Item no.: 14708202000

Description:Wall mounted, voltage 220, CE/D Mark Wall mounted, voltage 110, ETL Mark

Hand dryer w/ square details



Unit: 1pcs

Item no.: 14708202010

Description: Wall mounted, voltage 100-240

Features:: Certified according to: EN 60335-1:2012, EN 60335-2-23:2003.

d line's move into barrier-free is about enabling people, and as with many of the products we design, our leap into this important new area started with a need.

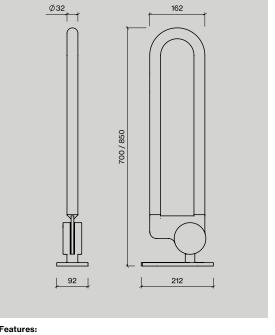
The range serves both the disabled community and helps the elderly remain in their homes in a way that is discreet and understated. Like our other categories, our barrier-free products fuse aesthetics and functionality.

Extensive user testing has shown a great need for products in this category that look good, so we have created them with features such as user-friendly operation; different colour options for easy detection by the visually impaired; and warmth to their touch to avoid causing pain to arthritis sufferers (the foldable seat).

Our solutions within barrier-free further extends into hardware and taps and shower fixtures. Combine our pieces from the Knud Holscher and Qtoo collections of barrierfree items to create safe spaces for the less abled.

Foldable grab bar






Item no.: 14750202703


700 mm 850 mm 14755602006 14755602007

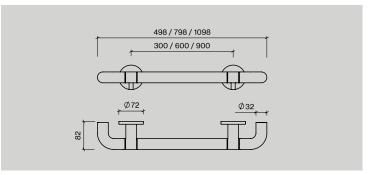
Description: Spare part: toilet roll holder, w/ pin, f/grab bar Spare part: toilet roll holder, w/o pin, f/grab bar Unit: 1pcs 1pcs 1pcs 1pcs

Features: Tested according to: BS EN 12182: 2012.

Grab rail set, bent end

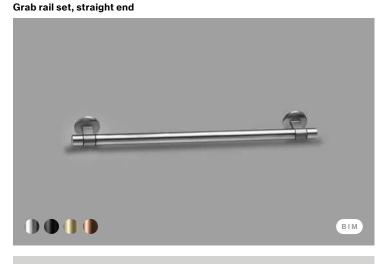


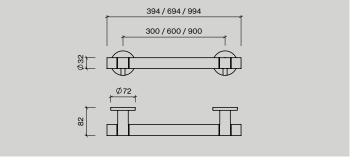




14751002302 14751002602 14751002902

CC 300 mm CC 600 mm






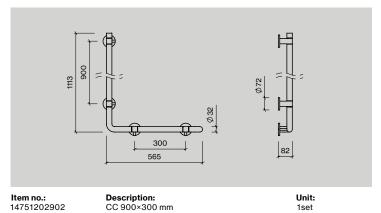
14751002301 14751002601 14751002901

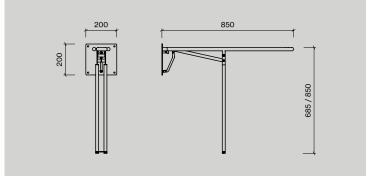
Description: CC 300 mm CC 600 mm












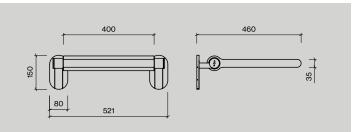
	_
Item no.:	D
14750002680	W/
14750002850	W/
14750102001	Sp
14750302850	Sp

BIM

Description:Unit:w/hinged cantilever, 685 mm, BS1pcsw/hinged cantilever, 850 mm, DIN1pcsSpare part: toilet roll holder, f/147500 grab rail1pcsSpare part: padding profile, f/147500 grab rail1pcs

Foldable seat





Description: PU foam, H:150 mm, W: 521 mm, D:460 mm Item no.: 14750102403

Features: The PU-foam used for the foldable seat is REACH-conform.

Tested according to: BS EN 12812:2012, §16.2 and §16.3. Max. load: 150 kg.




Sanitary panels

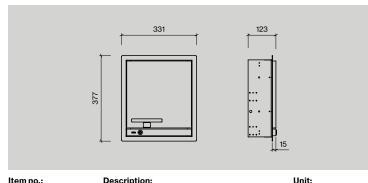
For the panel system, elements are combined within a single frame. Choose between 11 standard combinations, that offer a variety of solutions required to maintain a fully functioning, high traffic washroom. It's why everything is created in AISI 316 rust-resistant, non-corrosive, marine quality steel, which stands up to the high humidity levels of the bathroom – and its daily maintenance.

Installation of the system, pioneered over years of technical design development, takes a maximum of 20 minutes and its onepoint locking mechanism allows for cleaning and refilling every module at the turn of a single key.

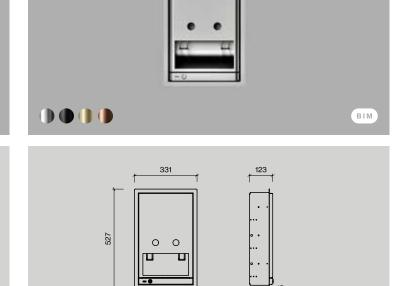
Now there are even more variations to the system's design, as each panel is available in our PVD and powder coated finishes.

Recessed hand dryer, sanitary panel E





Hand dryer



Spare part: paper f/paper towel dispenser,

Description:

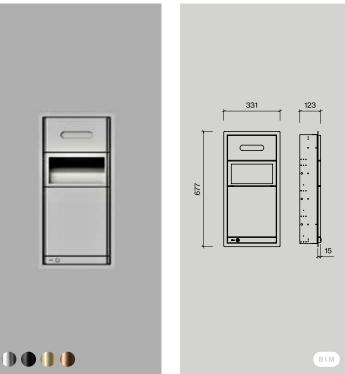
Paper dispenser

2 layers interfolded

Recessed paper dispenser, sanitary panel H

Sanitary panel MK

Item no.:



Item no.: 14710004038 14709700000 14709100000 Description: Tissue dispenser & mini waste bin 8 ltr. Spare part: plastic bags f/mini waste bin, 20ltr Spare part: paper f/tissue dispenser

1 box = 150 rolls 1 box of 40pcs w/100 tissues each

Item no.:

14710003002

14708000000

Sanitary panel MEK

Item no.: 14710006100 Tissue dispenser & mini waste bin 8 ltr. Spare part: plastic bags f/mini waste bin, 20ltr Spare part: paper f/tissue dispenser 14709700000 14709100000

Unit:

1 box = 150 rolls 1 box of 40pcs w/100 tissues each

Sanitary panel HEK

Description:Paper dispenser, hand dryer & mini waste bin 8 ltr. 1pcs Spare part: paper f/paper towel dispenser, 2 layers interfolded Spare part: plastic bags f/mini waste bin, 20ltr 1 box

Item no.: 14710006001 14708000000 14709700000

14710007106 14708000000

14709700002

Unit: **Description:**Paper dispenser & mini waste bin 8 ltr. 1pcs 1pcs Spare part: paper f/paper towel dispenser, 2 layers interfolded Spare part: plastic bags f/mini waste bin, 20ltr 1 box

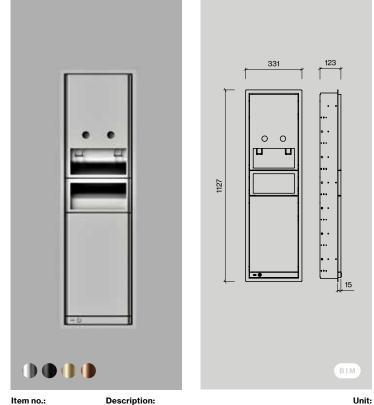
0 0

Sanitary panel HL

Item no.:

14710008109

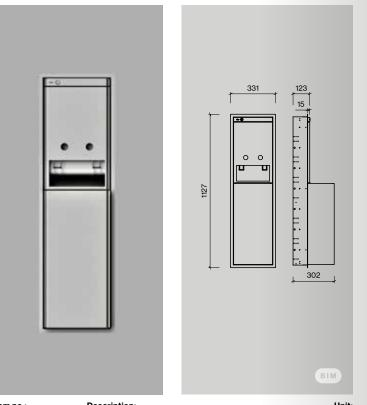
14708000000 14709700000



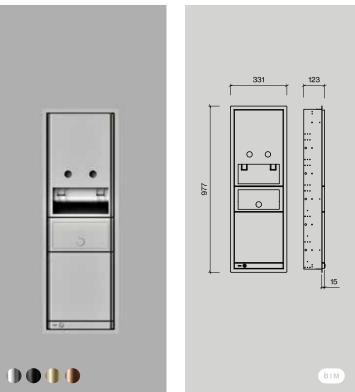
Paper dispenser & maxi waste bin 12 ltr.
Spare part: paper f/paper towel dispenser, 2 layers interfolded
Spare part: plastic bags f/maxi waste bin, 30ltr 1pcs = 100 rolls

Sanitary panel HW

Sanitary panel HK



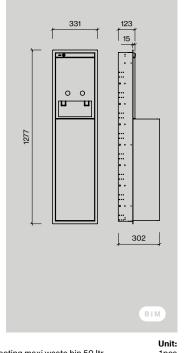
Sanitary panel HU



Item no.: 14710006051 14708000000 14709700000 **Description:**Paper dispenser & mini waste bin w/ lid 8 ltr. Unit: 1pcs Spare part: paper f/paper towel dispenser, 2 layers interfolded Spare part: plastic bags f/mini waste bin, 20ltr 1 box = 150 rolls

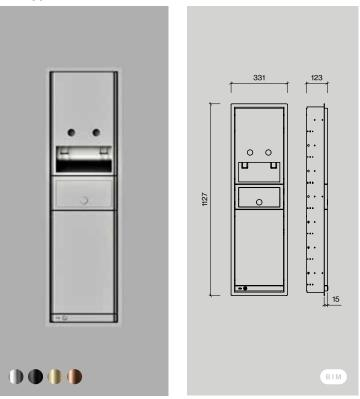
Sanitary panel HZ





Item no.: 14710008103 14708000000 14709700002 **Description:**Paper dispenser & projecting maxi waste bin 50 ltr. 1pcs Spare part: paper f/paper towel dispenser, 2 layers interfolded 1pcs
Spare part: plastic bags f/projecting maxi waste bin, 80ltr 10pcs

Sanitary panel HY



14710007073 14708000000 14709700001

Paper dispenser & maxi waste bin w/lid 12 ltr.
Spare part: paper f/paper towel dispenser, 2 layers interfolded
Spare part: plastic bags f/maxi waste bin, 30ltr 1pcs 1pcs = 100 rolls

14710007010 14708000000

14709700001

Paper dispenser & projecting maxi waste bin 40 ltr.

Spare part: paper f/paper towel dispenser, 2 layers interfolded
Spare part: plastic bags f/projecting maxi waste bin, 80ltr

10pcs

Project:



Architect SANAA Architects

Location Connecticut

Year 2016


Amenities

Community garden Fireplaces Tree in the pavilion Barbeque courtyard Arts studio Performance space Seminar hall Game room Gymnasium **Grace Farms**


Curated collections Curated collections Curated collections

Project:

Inspired by and integrated within the natural landscape around it, the River Building at Grace Farms, which was designed by SANAA, gently slopes, bends and 'pools' with its surroundings.









Grace Farms

For a place in which people gather to experience nature, encounter the arts, pursue justice, foster community and explore faith, the use of glass, steel, concrete and wood is particularly fitting. It allows the River Building, whose stainless steel roof turns almost blue when sunlight hits it, to represent an even deeper connection with nature.

In the building's bathrooms, d line sanitary ware was used for its simple lines and the natural rawness of its material.

Curated collections Curated collections

Project:



Within the calm and sanctual bathrooms of Grace Farms, our Knud Holscher soap dispenser makes an aesthetically pleasing and functional backdrop. Beautiful in its simplicity, this piece's finish endures humid conditions and daily maintenance.



Hardware



P. 104 Lever handles and accessories

P. 118 Roses and escutcheons

P. 128 Thumb tuns and toilet indicators

P. 136 Pull handles and accessories

P. 148 Knob handles

P. 152 Back plates

P. 156 Locks & hinges

P. 182 Door closers

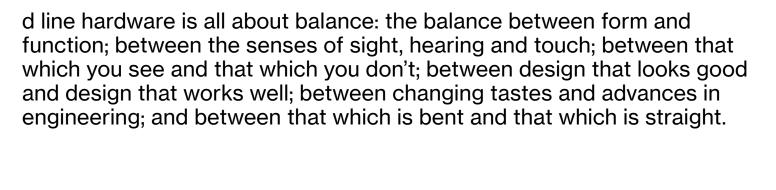
P. 164 Panic exit devices

P. 166 Door stops

P. 172 Window handles and accessories

P. 178 Tools and fixing accessories

Curated collections / Hardware









In this category we aim to provide total solutions. For doors, for example, we do everything from lever handles, pulls, closers, stops and knobs, to roses, back plates, accessories and panic exit devices. Hardware is so named because its products are designed for constant use. Pushed, pulled, turned and bumped over and over again every day – whether in private homes or commercial buildings, government offices and cultural centres – they are required to bear the weight of a heavy coat, to open a window and lock it again, or to prevent a door pulled open from hitting the wall behind it.

This is why we've realised these tough, hardworking details in tough, hardworking

materials. It's why the technical, hidden aspects of each of our designs are as important to us as the look of their smooth, brushed exteriors. Like our unique ball bearings that will stand the test of time. And it's why the design of each – whether a future-facing smart product designed today, or a classic one conceived 40 years ago – is simple. This is how we know they'll always be relevant and beautiful – and, because they're strong, that they will always function well, too.

Lever handles and accessories

In 1971, the first products were launched as d line and included two lever handles - the Ø14mm U and L – whose perfect harmony came from sharply bent sections that maintained the radius of their cross sections. Since then, we've continued to create lever handles that last a lifetime. In their technical design, our levers are designed for constant use, swift and easy installation as well as low maintenance. They are certified and conform to the highest quality- and fire standards, and come with a 20-year guarantee.

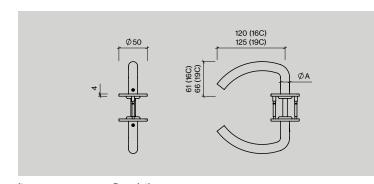
From the sourcing of non-corrosive high quality AISI316 stainless steel to the unique d line ball bearing system of 21 balls that roll against each other behind our lever roses, our lever handles will stand the test of time.

In this section the lever handles presented are predominantly for doors with 33-59mm thickness. Choose a spindle size up or down, for doors with a different thickness than the above mentioned (see page 115 for spindles). Match our lever handles without (w/o) roses with back plates on page 152.

The United Kingdom and Southern European countries often require CC38mm screw distances, and are available with both snap on and solid variations.

C lever handle w/ snap on cover





Item no.: 14265602010 14261602010 14235602010 14231602010

16C (A), pair, 7x7mm, CC30/38mm, 33-59mm 16C (A), pair, 8x8mm, CC30/38mm, 33-59mm 19C (A), pair, 7x7mm, CC30/38mm, 33-59mm 19C (A), pair, 8x8mm, CC30/38mm, 33-59mm

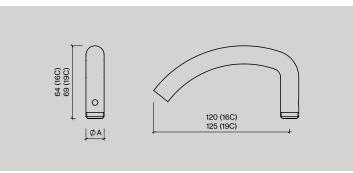
1pcs

Item no.: 14261102011 Description: 16C (A), pair, 8x8mm, CC30mm, 33-59mm 14231102010 19C (A), pair, 8x8mm, CC30mm, 33-59mm

C lever handle w/ solid rose

C lever handle w/o rose



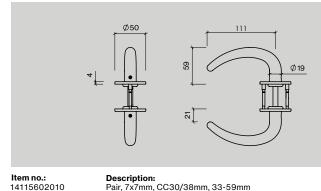


Item no.: 14261002900 14231002900 Description: 16C (A), half, 8x8mm, w/o rose 19C (A), half, 8x8mm, w/o rose

Coupé lever handle w/ snap on cover



120 (16C)

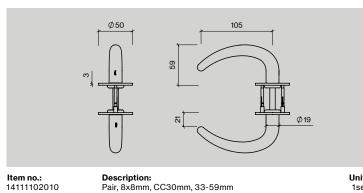


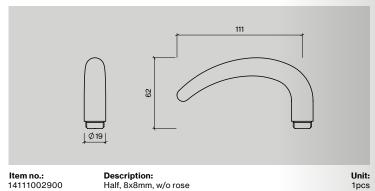
Description: Pair, 7x7mm, CC30/38mm, 33-59mm Pair, 8x8mm, CC30/38mm, 33-59mm

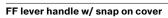
Unit: 1set 1set 1set 1set 1set

Coupé lever handle w/ solid rose







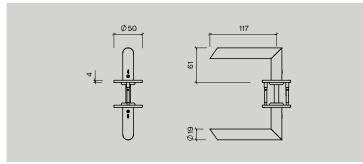






FF lever handle w/solid rose




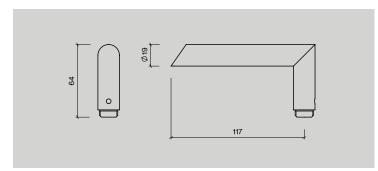


Item no.: 14255602010 14251602010 **Description:** 19FF, oblique, pair, 7x7mm, CC30/38mm, 33-59mm 19FF, oblique, pair, 8x8mm, CC30/38mm, 33-59mm

Unit: 1set

Item no.: 14251102010 **Description:** 19FF, oblique, pair, 8x8mm, CC30mm, 33-59mm FF lever handle w/o rose





Item no.: 14251002900 14253002900 **Description:** 19FF, oblique, half, 8x8mm, w/o rose 19FF, oblique, fire, 9x9mm, w/o rose

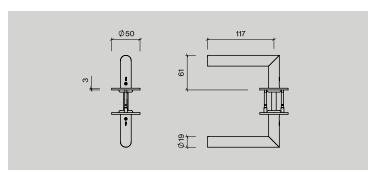
Item no.: 14025602010 1pcs 14021602010 14021602900 14021902901

14021902902

Description:19FFG, pair, 7x7mm, CC30/38, 33-59mm
19FFG, pair, 8x8mm, CC30/38, 33-59mm
19FFG, half, 8x8mm, CC30/38mm 19FFG, half, 8x8mm + nokk. cc 38 M4 19FFG, half, 8x8mm + nokk. cc 38 Ø4.5 mm

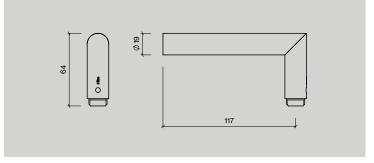
FFG lever handle w/ solid rose





Item no.: 14021102010 **Description:** 19FFG, pair, 8x8mm, CC30mm, 33-59mm FFG lever handle w/o rose





Item no.: 14021002900

Description: 19FFG, half, 8x8mm, w/o rose 19FFG, fire, half, 9x9mm, w/o rose

Unit: 1pcs 1pcs

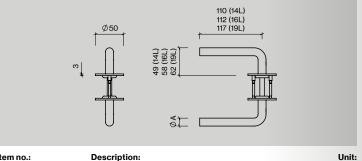
L lever handle w/ snap on cover





110 (14L) 112 (16L) 117 (19L)

Description: 14L (A), pair, 7x7mm, CC30/38mm, 33-59mm 14L (A), pair, 8x8mm, CC30/38mm, 33-59mm 14L (A), half, 8x8mm, CC30/38mm 14L (A), half, 8x8mm + nokk w/M4 16L (A), pair, 7x7mm, CC30/38mm, 33-59mm 16L (A), pair, 8x8mm, CC30/38mm, 33-59mm 16L (A), half, 8x8mm, CC30/38mm 16L (A), half, 8x8mm + nokk. cc 38 M4 16L (A), half, 8x8mm + nokk. cc 38 M4 16L (A), pair, 7x7mm, CC0/38mm, 33-59mm 19L (A), pair, 8x8mm, CC30/38mm, 33-59mm 19L (A), fire, pair, CC38mm, 9x9mm, 33-59mm 19L (A), fire, pair, CC38mm, 9x9mm, 33-59mm 19L (A), half, 8x8mm, CC30/38 mm Item no.: 14045602010 14041602011 14041602908 14041902901 14105602010 14101602011 14101602908 14101902901 14101902902 14165602010 14161602010 14163602017 19L (A), half, 8x8mm, CC30/38 mm 19L (A), fire, half, 9x9mm, CC38 mm 19L (A), half, 8x8mm + nokk. cc 38 M4 14161602907 14163602904 14161902901 14161902902 19L (A), half, 8x8mm + nokk. cc 38 Ø4.5 mm



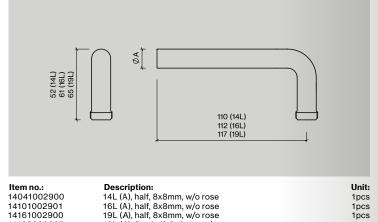
Unit: 1set 1set Item no.: 14041102010 14101102018 1pcs 1pcs 1set 1set 1pcs 1pcs 1pcs 1set 1set 1set 14161102017 1pcs 1pcs 1pcs

14163002907



L lever handle w/o rose

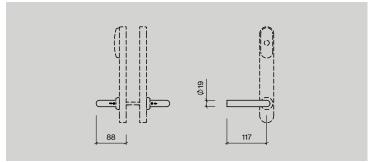




Description:	Unit:
14L (A), half, 8x8mm, w/o rose	1pcs
16L (A), half, 8x8mm, w/o rose	1pcs
19L (A), half, 8x8mm, w/o rose	1pcs
19L (A), fire, half, 9x9mm, w/o rose	1pcs

L lever handle f/ Salto electronic lock



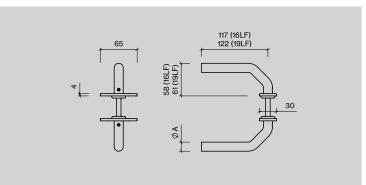


Item no.: 14276002911

Description:19L, Lever handle set w/o rose f/ XS4 Original & One (lock not included)

LF lever handle w/ oval snap on cover



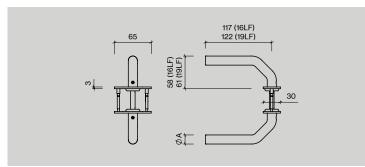


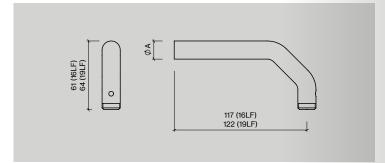
Item no.:	Description:	Uni
14145602010	16LF (A), pair, 7x7mm, CC50mm, 33-44mm	1se
14151702010	16LF (A), pair, 8x8mm, CC50mm, 33-44mm	1se
14151702900	16LF (A), half, 8x8mm, CC50mm	1se
14215702010	19LF (A), pair, 7x7mm, CC50mm, 33-44mm	1se
14211702010	19LF (A), pair, 8x8mm, CC50mm, 33-44mm	1se
14211702900	19LF (A), half, 8x8mm, CC50mm	1se
14213702900	19LF (A), fire, half, 9x9mm, CC50mm	1se

LF lever handle w/ oval solid rose









Item no.: 14151402010 14151402900 14211402020 14211402900 **Description:**16LF (A), pair, 8x8mm, CC50mm, 33-44mm
16LF (A), half, 8x8mm, CC50mm
19LF (A), pair, 8x8mm, CC50mm, 44-52mm

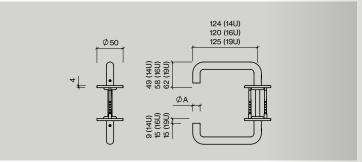
19LF (A), half, 8x8mm, CC50mm

1pcs 1set

Item no.: 14151002900 14211002900 **Description:** 16LF (A), half, 8x8mm, w/o rose 19LF (A), half, 8x8mm, w/o rose

U lever handle w/ snap on cover

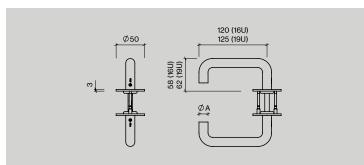




Item no.:	Description:	Unit:
14055602010	14U (A), pair, 7x7mm, CC30/38mm, 33-59mm	1set
14051602017	14U (A), pair, 8x8mm, CC30/38mm, 33-59mm	1set
14125602010	16U (A), pair, 7x7mm, CC30/38mm, 33-59mm	1set
14121602017	16U (A), pair, 8x8mm, CC30/38mm, 33-59mm	1set
14121602904	16U (A), half, 8x8mm, CC30/38 mm	1pcs
14121902901	16U (A), half, 8x8mm + nokk. CC38 M4	1pcs
14121902902	16U (A), half, 8x8mm + nokk. CC38 Ø4.5 mm	1pcs
14185602010	19U (A), pair, 7x7mm, CC30/38mm, 33-59mm	1set
14181602016	19U (A), pair, 8x8mm, CC30/38mm, 33-59mm	1set
14183602013	19U (A), fire, pair, 9x9mm, CC30/38mm, 33-59mm	1set
14181602903	19U (A), half 8x8mm, CC30/38mm	1pcs
14181902901	19U (A), half, 8x8mm + nokk. CC38 M4	1pcs
14183602901	19U (A), fire, half, 9x9mm, CC38mm	1pcs
14185002120	19U (A), half, dummy, CC30/38mm, w/ thread	1pcs
14185002140	19U (A), half, dummy, CC30/38mm, w/ bush	1pcs

U lever handle w/ solid rose





Item no.: 14121102014 14181102013 **Description:** 16U (A), pair, 8x8mm, CC30mm, 33-59mm 19U (A), pair, 8x8mm, CC30mm, 33-59mm

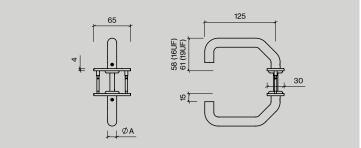
Description: 14U (A), half, 8x8mm, w/o rose Item no.: 14051002900 16U (A), half, 8x8mm, w/o rose 19U (A), half, 8x8mm, w/o rose 14121002907 14181002906 14183002903 19U (A), fire, half, 9x9mm, w/o rose

ØA

1pcs 1pcs 1pcs 1pcs

UF lever handle w/ oval snap on cover





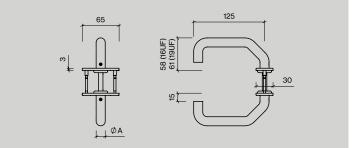
Description:
16UF (A), pair, 7x7mm, CC50mm, 33-44mm
16UF (A), pair, 8x8mm, CC50mm, 33-44mm
16UF (A), half, 8x8mm, CC50mm
19UF (A), pair, 7x7mm, CC50mm, 33-44mm 19UF (A), pair, 8x8mm, CC50mm, 33-44mm 19UF (A), half, 8x8mm, CC50mm 19UF (A), fire, half, 9x9mm, CC50mm

UF lever handle w/ oval solid rose

U lever handle w/o rose



124 (14U) 120 (16U) 125 (19U)



Item no.: 14141402010 14141402900 14201402020 14201402900

Unit: 1set 1set 1pcs 1set 1set 1pcs 1pcs

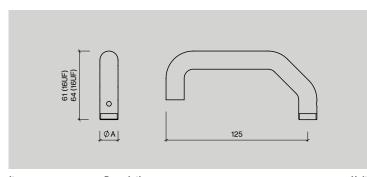
Description:16UF (A), pair, 8x8mm, CC50mm, 33-44mm
16UF (A), half, 8x8mm, CC50mm
19UF (A), pair, 8x8mm, CC50mm, 44-52mm
19UF (A), half, 8x8mm, CC50mm

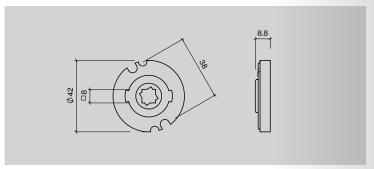
Unit: 1set 1pcs 1set 1pcs

UF lever handle w/o rose

Return spring








Item no.: 14141002903 14201002908 14203002900

Description: 16UF (A), half, 8x8mm, w/o rose 19UF (A), half, 8x8mm, w/o rose 19UF (A), fire, half, 9x9mm, w/o rose


Item no.: 14299300012 1pcs 1pcs 1pcs 14299300013 14299300015

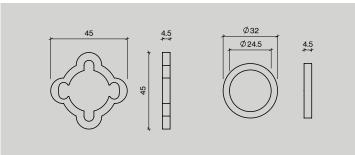
Description: Left-right, f/CC38mm lever handles Spring single action, left , f/CC38mm lever handles CC38mm, 30° angle, f/ 8x8mm spindle 1pcs

PVC bush



Steel door bush





Description: CC30mm CC38mm




1pcs

Item no.: 14298800005 1pcs

14298800609

Description: Steel Door Bush < 60 mm (A) Steel Door Bush > 60 mm (A) 1pcs 1pcs



The technical hidden aspects of each of our designs are as important to us as the look of their smooth, brushed exteriors. And it's why the design of each – whether a future-facing smart product designed today, or a classic one conceived 40 years ago – is simple. This is how we know they'll always be relevant and beautiful – and, because they're strong, that they will always function well, too.

Steel door bush - f/ steel or aluminum doors in Scandinavia
Our innovative steel door bush is the main element for any steel or aluminum door in Scandinavia. Though unseen, the bushes ensure a robust and optimal installation of our d line lever handles, so that they can be turned, touched, pulled, and pushed, forever.

PVC Bush - f/ timber doors

Our PVC bushes for all timber doors are part of why we can offer a 20-year guarantee on the product functioning. When installed correctly within the door blade it prevents the lever handle rose from rotating (thus not damaging the door and screws), and regardless of the amount of high traffic use, the lever handle will remain in its place.

Drooping lever handles are caused by mortice locks having a weak return spring. To compensate for the weakness, we've designed a return spring to be embedded within the door. The return spring will not only ensure a fully horizontal positioning of the d line lever handle, but also an optimal positioning according to the follower of the mortise lock.

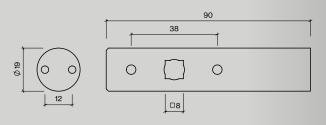
Curated collections / Hardware / Lever handles and accessories

Item no.: 14298600006

14299000002

Snap on cover, spare part

Rigidiser



Description: F/fixed lever mounting, Ø19mm Item no.: 14292102060 Unit:

Reduction bush



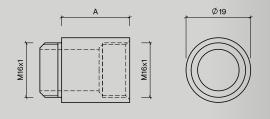
Item no.: 14545292078 Description: 7/8x33mm 1pcs

Neck extension

Oneway spindle w/ pin

Unit: 1pcs

1pcs



Description:Neck extension for levers, Ø19x20(A)mm Item no.: 14290002020 14290002040 Neck extension for levers, Ø19x40(A)mm

1pcs 1pcs

Unit:

1pcs 1pcs

Oneway spindle



Item no.: 14280092802 **Description:** 8x8x63mm, 39-48mm door thickness 1pcs 14280092803 8x8x70mm, 46-55mm door thickness

Item no.: 14281092801 Description: 8x8x41mm 14281092901 9x9x41mm

Description:

7x7x92mm, f/ L-U-C-FF levers, 33-59mm door thickness
7x7x116mm, f/ L-U-C-FF levers, 59-85mm door thicknes
7x7x140mm, f/ L-U-C-FF levers, 85-111mm door thickness
8x8x84mm, f/ LF-UF levers, 44-52mm door thickness
8x8x92mm, f/ L-U-C-FF levers, 33-59mm door thickness
8x8x100mm, f/ LF-UF levers, 60-68mm door thickness
8x8x108mm, f/ LF-UF levers, 69-76mm door thickness
8x8x116mm, f/ L-U-C-FF levers, 59-85mm door thickness
8x8x140mm, f/ L-U-C-FF levers, 85-111mm door thickness
9x9x92mm f/ LF-UF levers, 85-60mm door thickness 1pcs 1pcs 1pcs 1pcs 1pcs 1pcs 1pcs 1pcs 9x9x92mm, f/ L-U-U-FF levers, 85-111mm door thickness 9x9x92mm, f/ LF-UF levers, 52-60mm door thickness 9x9x108mm, f/ L-U-C-FF levers, 68-76mm door thickness 9x9x116mm, f/ L-U-C-FF levers, 59-85mm door thickness 9x9x140mm, f/ L-U-C-FF levers, 85-111mm door thickness 1pcs 1pcs

Item no.: 14972592561

14972592642

14972592740

14972592747 14972592863

Split spindle

14281192901

14281192903

Spindle f/ toilet indicator



Description: 8x8x85mm, w/ M8 thread 8x8x115mm, w/ M6 thread Item no.: 14283092801 1pcs 1pcs 14283092115 14284092802 8x8x145mm, w/ M6 thread 14284092902 9x9x145mm, w/ M6 thread 1pcs Item no.: 14281192801 **Description:** 8x8x92mm, 35-59mm door thickness 8x8x116mm, 59-85mm door thickness 14281192802 8x8x140mm, 85-111mm door thickness 9x9x92mm, 43-59mm door thickness 9x9x116mm, 59-85mm door thickness 9x9x140mm, 85-111mm door thickness 14281192803

Unit: 1pcs 1pcs 1pcs 1pcs 1pcs 1pcs

Description: 5x5x67mm, f/toilet indicator

5x5x85mm, f/toilet indicator 6x6x48mm, f/toilet indictor

7x7x48mm, f/toilet indicator

8x8x48mm, f/ toilet indicator 8x8x67mm, f/ toilet indicator

1pcs 1pcs 1pcs 1pcs 1pcs 1pcs



Our PVD Charcoal finish, applied to the L Lever by Knud Holscher Hard and durable, to withstand even the toughest home environments, the finish also exudes a softness thanks to its matt look and feel. The PVD coating to our original stainless steel products brings a new dimension to these timeless pieces.

Roses and escutcheons

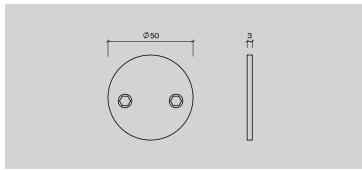
The garnish on the door is just as important as the design of the lever handle. For a single door, multiple solutions are available - depending on the lock case, door thickness, cylinder or design.

In this section you'll find a curated overview of our most used pieces in resilient, non-corrosive AISI 316 stainless steel. For more specific items in mind, please contact info@dline.com.

Staying true to our heritage, the pieces are a simple and true iteration of its purest function, each item available in the same finishes as our lever handles for a perfect match on the door.

Blind rose f/ cylinder escutcheon







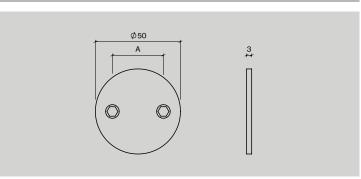
Item no.: 14346502100 14324502808

Blind rose w/ snap on cover



Blind rose w/ solid rose



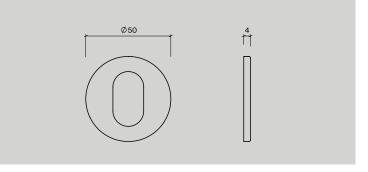


Item no.: 14324002104 14324002201

Description: Ø50x3mm, CC30mm (A) Ø50x3mm, CC38mm (A)

Cylinder escutcheon w/ oval hole, snap on cover

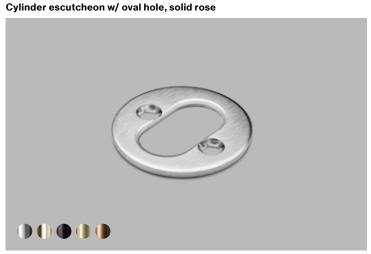




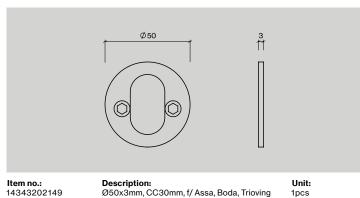
Ø50x4mm, CC30mm, f/ Assa, Boda, Trioving Ø50x4mm, CC38mm, f/ Union

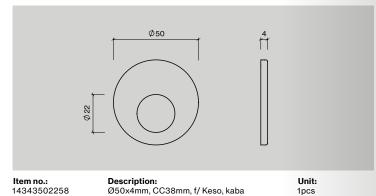
Item no.: 14343602139 14343502223

Cylinder escutcheon w/ round hole, snap on cover

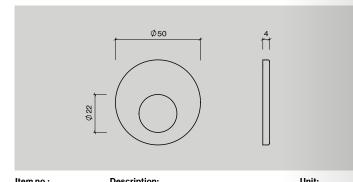









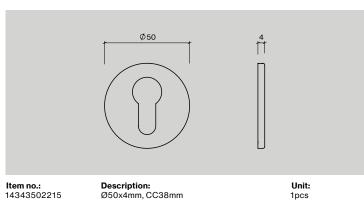
1pcs



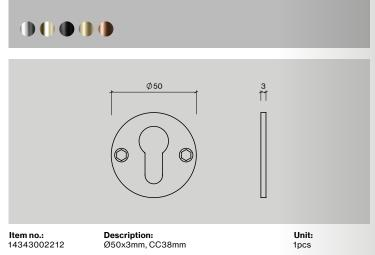









1pcs







Item no.:

1pcs 1pcs

14345302060 14345302073 14345302086

14345302116 14345302132

14345302167

14345302183 14345302201

Int. cylinder escutcheon w/ rococo hole

Description:6mm(A), Ø51.5mm, CC30mm
7mm(A), Ø51.5mm, CC30mm
8mm(A), Ø52.5mm, CC30mm


11mm(A), Ø54mm, CC30mm 13mm(A), Ø54mm, CC30mm

16mm(A), Ø54mm, CC30mm

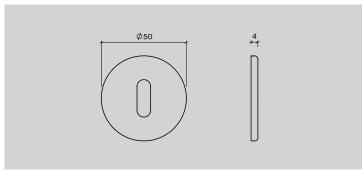
18mm(A), Ø54mm, CC30mm 20mm(A), Ø54mm, CC30mm

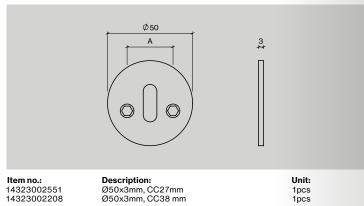
11mm(A), Ø54mm, CC38mm

14344402117











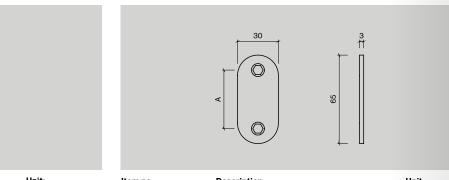
Item no.: 14323002551 14323002208 **Description:** Ø50x3mm, CC27mm Ø50x3mm, CC38 mm

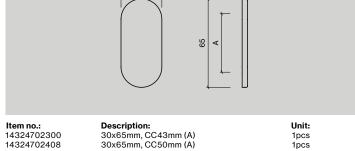
Description: 30x85mm,13mm, CC54mm

Item no.: 14344202134

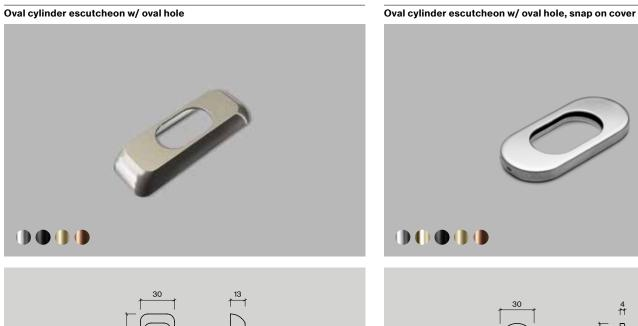









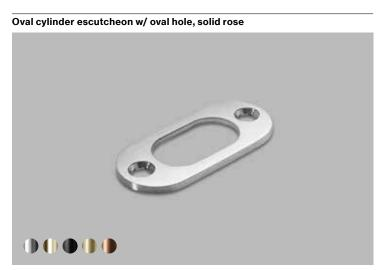
Item no.: 14324102300 14324102350 Description: 30x65mm, CC43mm (A) 30x65mm, CC50mm (A) Unit: 1pcs 1pcs




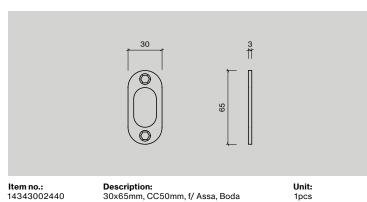


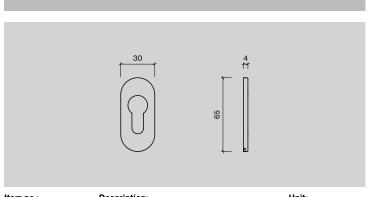
Description: 30x65mm, CC50mm, f/ASSA

Item no.: 14343702440



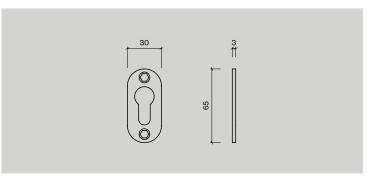












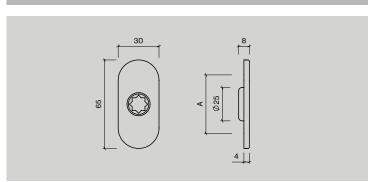
Description: 30x65mm, CC50mm

Item no.: 14343002410



Description: 30x65mm, CC50mm

Oval cylinder esutcheon w/ round hole, snap on cover



Item no.: 14321702369 14321702466 14321702393 14321702491

Description:
30x65mm, CC43mm(A), f/Ø16 w/ball bearing
30x65mm, CC50mm(A), f/Ø16 w/ball bearing
30x65mm, CC43mm(A), f/Ø19 w/ball bearing
30x65mm, CC50mm(A), f/Ø19 w/ball bearing

Unit: 1pcs 1pcs 1pcs 1pcs

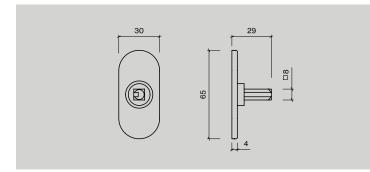
Item no.: 14321102443 143211024500

Item no.: 14343702450

Description: 30x65mm, CC43mm(A), w/ball bearing 30x65mm, CC50mm(A), w/ball bearing

1pcs 1pcs





Item no.: 14326702900

Rose w/ snap on cover

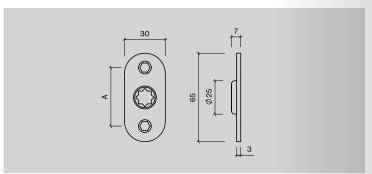
Description: 30x65mm, CC50mm, w/8x8mm spindle

Item no.: 14326702400 1pcs

Description: 30x65mm, CC50mm, w/8x8mm spindle

Oval rose w/ snap on cover





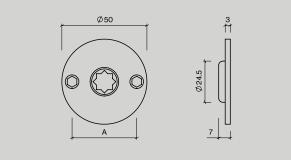


Description: Ø50mm, CC30/38mm, f/Ø16 (A) w/ball bearing Ø50mm, CC30/38mm, f/Ø19 (A) w/ball bearing

Rose w/ solid rose

Oval rose f/dummy function, solid rose





Item no.: 14321002154 14321002201

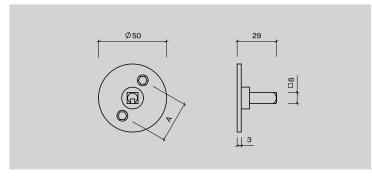
Description: Ø50mm, CC30mm(A), w/ball bearing Ø50mm, CC38mm(A), w/ball bearing

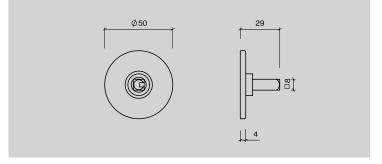
ØΑ

Rose f/dummy function, solid rose









Item no.: 14325902101 14325902203

Description: Ø50mm, CC30mm (A), w/8x8mm spindle Ø50mm, CC38mm (A), w/8x8mm spindle

Item no.: 14325902900 **Description:** Ø50mm, CC30/38mm, w/8x8mm spindle



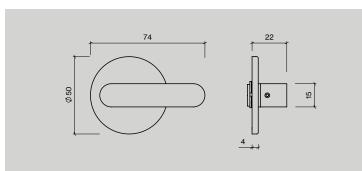
Thumb turns and toilet indicators

The locking mechanism of a door; the privacy it provides; the visual effects of seeing green as available and red as unavailable; the gentle touch of swiftly locking or unlocking a space; the ergonomic feel of the perfect fit for a thumb – all realised in non-corrosive AISI 316 stainless steel, that can handle high humidity and maintenance levels.

Our toilet indicators are further child proof, ensuring that if a person is confined within in a bathroom, the lock can be configured from the outside.

Thumb turn, barrier-free w/ snap on cover





Item no.: 14341802150 14341802160 14341802280 Description:
Disabled RH, CC30mm(A), f/Assa, Boda
Disabled LH, CC30mm(A), f/Assa, Boda
Disabled 8x8x40mm, CC38mm(A), DIN

Unit: 1pcs 1pcs 1pcs Item no.: 14341102163 14341102171


14341102287

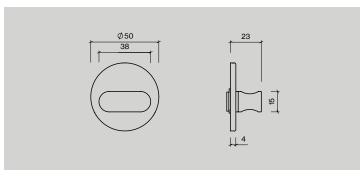
Description:
Disabled RH, CC30mm(A), f/ Assa, Boda
Disabled LH, CC30mm(A), f/ Assa, Boda
Disabled 8x8x40mm, CC38mm(A), DIN

1pcs 1pcs 1pcs

3]]

Thumb turn w/ snap on cover



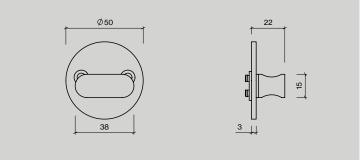


Item no.: 14341602160 14341602280 Description: CC30mm (A), f/Assa, Boda CC38mm (A), DIN, w/8x8mm spindle Unit: 1pcs 1pcs

Thumb turn w/ solid rose

Thumb turn, barrier-free w/ solid rose






Item no.: 14341002169 **Description:** CC30mm, Assa, w/spindle Unit: 1pcs

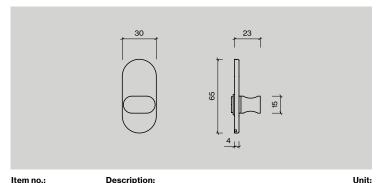
128

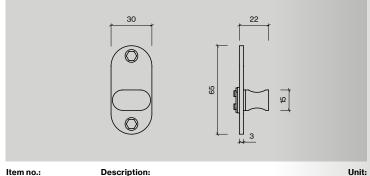




1pcs

Narrow thumb turn w/ solid rose







Description: 65x30mm, CC50mm Item no.: 14341302460

14347802150 14347802300

Item no.: 14347802450

Description: 51.90 (B), Ø50mm, CC38mm (A) 5V90 (B), Ø50mm, CC30mm (A) 8L90 (B), Ø50mm, CC38mm (A), f/31-47mm doors

Unit: Item no.: 14347102157 1set 1set 14347102165 14347102335 **Description:** 5/90 (B), Ø50mm, CC30(A)x5.5mm, right hand 5/90 (B), Ø50mm, CC30(A)x5.5mm, left hand 8L90 (B), CC38mm (A)

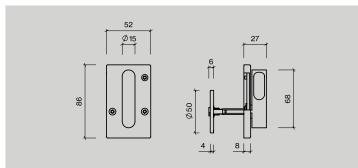
Unit: 1set 1set 1set

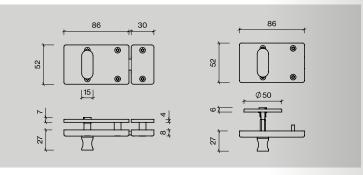
]] 3

Toilet surface hook lock









Description:CC38mm, right hand
CC38mm, left hand Item no.: 14347902021 14347902030

Unit: 1set 1set 14347602120 14347602028

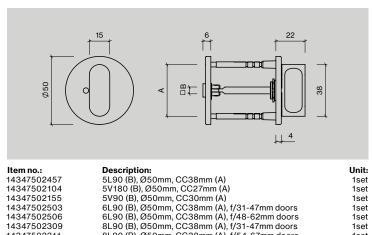
CC38mm, 10-12mm, reversible CC38mm, 18-34mm, w/5mm spindle

Unit:

Toilet indicator w/ snap on cover

Toilet indicator, barrier-free w/ snap on cover



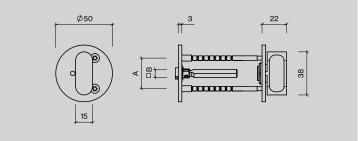


Item no.: 14347502457 14347502104 14347502155 14347502503 14347502506	Description: 5L90 (B), Ø50mm, CC38mm (A) 5V180 (B), Ø50mm, CC27mm (A) 5V90 (B), Ø50mm, CC30mm (A) 6L90 (B), Ø50mm, CC38mm (A), f/31-47mm doors 6L90 (B), Ø50mm, CC38mm (A), f/48-62mm doors
	6L90 (B), Ø50mm, CC38mm (A), f/31-47mm doors 6L90 (B), Ø50mm, CC38mm (A), f/48-62mm doors
14347502309	8L90 (B), Ø50mm, CC38mm (A), f/31-47mm doors
14347502311	8L90 (B), Ø50mm, CC38mm (A), f/54-67mm doors

Toilet indicator w/ solid rose

Toilet indicator, barrier-free w/ solid rose





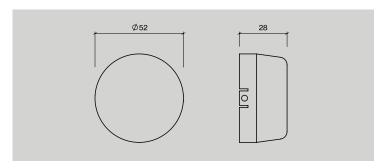
Item no.: 14347002101 14347002055 14347002152 14346902150 14347002501 14347002306

Description: 5V180 (B), Ø50mm, CC27mm (A) 5V90 (B), Ø50mm, CC27(A)x9.5mm, f/Boda 5V90 (B), Ø50mm, CC30(A)x5.5mm, f/Assa 5V90 (B), Ø50mm, CC30(A)x5.5mm, w/allen key opening 6L90 (B), Ø50mm, CC38mm (A), f/31-47mm doors 8L90 (B), CC38mm (A)

Unit: 1set 1set 1set 1set 1set 1set

Break glass dome





Item no.: 14342000003 14342074007 Description: Ø52(A)x28(B)mm Ø57(A)x33(B)mm, internal f/Assa

1pcs 1pcs






Pulls and accessories

For their simplicity, modernity and classicism, d line pull handles have long been the preferred finishing touches. Long and lean, our pull handles for cabinets and doors are pure and simple, both in their function and in their form. Because of this - and because of the way they're made and the material they're made of – they will never fail on either front.

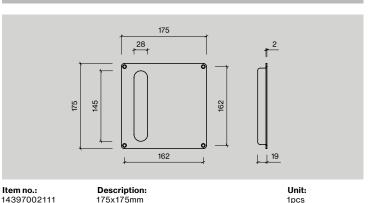
With our pull handles, the list of lengths are endless. That's why you can choose a length within the intervals that we offer, and we will then meticulously cut them to size.

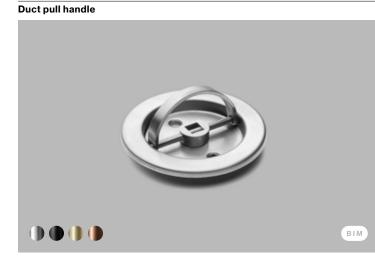
In this section you'll find a curated overview of our most used pieces in resilient, non-corrosive AISI 316 stainless steel. For more specific lengths in mind, please contact info@dline.com.

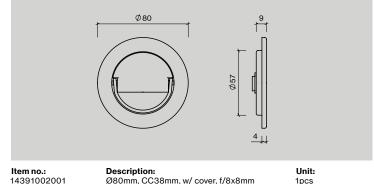
Pull handles and their fixing accessories are provided separately. Match your pulls with accessories on page 142, or go to page 144 for a pull handle fixing guide for glass and timber doors.





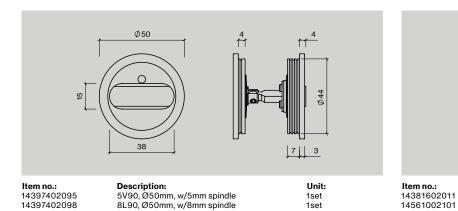












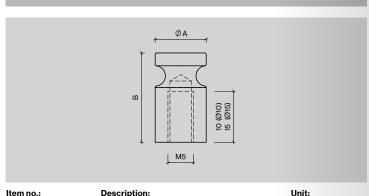
1set

1pcs

8L90, Ø50mm, w/8mm spindle

14397402098

14560002107




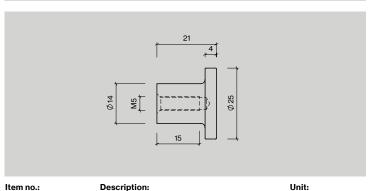
1pcs

Ø10(A)x17.5(B)mm, thread M5

Ø14(A)x23(B)mm, thread M5



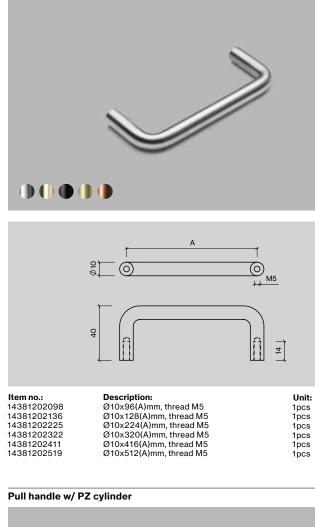





Ø25x21mm, thread M5


[10 [Item no.: Description: 14382202024 Ø10x32mm, projection 32mm





Cabinet handle, straight





Pull handle, cranked


BIM

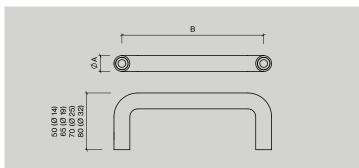
138 139 Curated collections / Hardware / Pulls and accessories Curated collections / Hardware / Pulls and accessories

Pull handle, straight

Pull handle, heavy straight

Item no.:



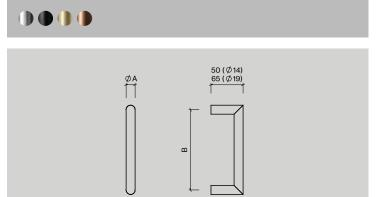


|--|

Item no.:	Description:	Unit:
14401202120	Ø14(A)x125(B)mm, thread M8	1pcs
14401202308	Ø14(A)x300(B)mm, thread M8	1pcs
14401202651	Ø14(A)x650(B)mm, thread M8	1pcs
14401202723	Ø14(A)mm, 0401 - 0500(B)mm, thread M8	1pcs
14401402129	Ø14(A)x125(B)mm, bush	1pcs
14401402307	Ø14(A)x300(B)mm, bush	1pcs
14401402650	Ø14(A)x650(B)mm, bush	1pcs
14401402722	Ø14(A)mm, 0401 - 0500(B)mm, bush	1pcs
14421202126	Ø19(A)x125(B)mm, thread M8	1pcs
14421202207	Ø19(A)x200(B)mm, thread M8	1pcs
14421202304	Ø19(A)x300(B)mm, thread M8	1pcs
14421202405	Ø19(A)x400(B)mm, thread M8	1pcs
14421202450	Ø19(A)x450(B)mm, thread M8	1pcs
14421202657	Ø19(A)x650(B)mm, thread M8	1pcs
14421202738	Ø19(A)mm, 0501-0600(B)mm, thread M8	1pcs
14421202746	Ø19(A)mm, 0601-0700(B)mm, thread M8	1pcs
14421202754	Ø19(A)mm, 0701-0800(B)mm, thread M8	1pcs
14421202762	Ø19(A)mm, 0801-0900(B)mm, thread M8	1pcs
14421202771	Ø19(A)mm, 0901-1000(B)mm, thread M8	1pcs
14421402125	Ø19(A)x125(B)mm, bush	1pcs
14421402206	Ø19(A)x200(B)mm, bush	1pcs
14421402303	Ø19(A)x300(B)mm, bush	1pcs
14421402404	Ø19(A)x400(B)mm, bush	1pcs
14421402450	Ø19(A)x450(B)mm, bush	1pcs
14421402656	Ø19(A)x650(B)mm, bush	1pcs
14421402737	Ø19(A)mm, 0501-0600(B)mm, bush	1pcs
14421402745	Ø19(A)mm, 0601-0700(B)mm, bush	1pcs
14421402753	Ø19(A)mm, 0701-0800(B)mm, bush	1pcs
14421402761	Ø19(A)mm, 0801-0900(B)mm, bush	1pcs
14421402770	Ø19(A)mm, 0901-1000(B)mm, bush	1pcs
14421802301	Ø19(A)x300(B)mm, W/ thread M8 and bush	1pcs
14421802654	Ø19(A)x650(B)mm, W/ thread M8 and bush	1pcs
14441202301	Ø25(A)x300(B)mm, thread M10	1pcs
14441202653	Ø25(A)x650(B)mm, thread M10	1pcs
14441202815	Ø25(A)mm, 1301 - 1400(A)mm, thread M10	1pcs
14441402300	Ø25(A)x300(B)mm, bush	1pcs
14441402652	Ø25(A)x650(B)mm, bush	1pcs
14441402814	Ø25(A)mm, 1301 - 1400(B)mm, bush	1pcs
14461202307	Ø32(A)x300(B)mm, thread M12	1pcs
14461202650	Ø32(A)x650(B)mm, thread M12	1pcs
14461202722	Ø32(A)mm, 0401 - 0500(B)mm, thread M12	1pcs
14461202731	Ø32(A)mm, 0501 - 0600(B)mm, thread M12	1pcs
14461402306	Ø32(A)x300(B)mm, bush	1pcs
14461402659	Ø32(A)x650(B)mm, bush	1pcs
14461402721	Ø32(A)mm, 0401 - 0500(B)mm, bush	1pcs
14461402730	Ø32(A)mm, 0501 - 0600(B)mm, bush	1pcs

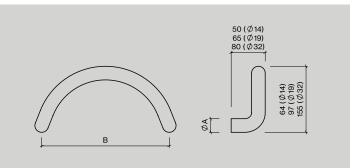
	item no	Description:	OIIIt:
s	14431202700	Ø20(A)mm, 0000 - 0300(B)mm, thread M10	1pcs
s	14431202712	Ø20(A)mm, 0301 - 0500(B)mm, thread M10	1pcs
s	14431202724	Ø20(A)mm, 0501 - 0700(B)mm, Thread M10	1pcs
s		220(1)11111, 0001 0100(2)11111, 11110dd 11110	. 600
3	14431402701	Ø20(A)mm, 0000 - 0300(B)mm, bush	1pcs
_			
S	14431402713	Ø20(A)mm, 0301 - 0500(B)mm, bush	1pcs
s	14431402725	Ø20(A)mm, 0501 - 0700(B)mm, bush	1pcs
S			
S	14461202010	Ø32(A)mm, 0500 - 0700(B)mm, thread M12	1pcs
	14461202044	Ø32(A)mm, 1101 - 1300(B)mm, thread M12	1pcs
s	14461202109	Ø32(A)mm, 1901 - 2000(B)mm, thread M12	1pcs
s			·
s	14461402019	Ø32(A)mm, 0500 - 0700(B)mm, bush	1pcs
s	14461402043	Ø32(A)mm, 1101 - 1300(B)mm, bush	1pcs
s	14461402108	Ø32(A)mm, 1901 - 2000(B)mm, bush	1pcs
	14401402100	202(A)IIIII, 1901 - 2000(D)IIIII, busii	ipes
S	44404000040	000(A) 0000 0700(B) th	
S	14481202010	Ø38(A)mm, 0000 - 0700(B)mm, thread M12	1pcs
S	14481202028	Ø38(A)mm, 0701 - 0900(B)mm, thread M12	1pcs
s	14481202036	Ø38(A)mm, 0901 - 1100(B)mm, thread M12	1pcs
S	14481202044	Ø38(A)mm, 1101 - 1300(B)mm, thread M12	1pcs
S	14481202052	Ø38(A)mm, 1301 - 1500(B)mm, thread M12	1pcs
	14481202061	Ø38(A)mm, 1501 - 1600(B)mm, thread M12	1pcs
s	14481202087	Ø38(A)mm, 1701 - 1800(B)mm, thread M12	1pcs
s	14481202109	Ø38(A)mm, 1901 - 2000(B)mm, thread M12	1pcs
s	14481202125	Ø38(A)mm, 2101 - 2200(B)mm, thread M12	1pcs
S	14481202133	Ø38(A)mm, 2201 - 2300(B)mm, thread M12	1pcs
S	14481202141	Ø38(A)mm, 2301 - 2400(B)mm, thread M12	1pcs
S	14481202150	Ø38(A)mm, 2401 - 2500(B)mm, thread M12	1pcs
s	14481202168	Ø38(A)mm, 2501 - 2600(B)mm, thread M12	1pcs
S	14481202170	Ø38(A)mm, 2601 - 2700(B)mm, thread M12	1pcs
S	14481202180	Ø38(A)mm, 2701 - 2800(B)mm, thread M12	1pcs
s	14481202190	Ø38(A)mm, 2801 - 2900(B)mm, thread M12	1pcs
s	14481202200	Ø38(A)mm, 2901 - 3000(B)mm, thread M12	1pcs
		, , , , , , , , , , , , , , , , , , , ,	
s	14481402019	Ø38(A)mm, 0000 - 0700(B)mm, bush	1pcs
s	14481402027	Ø38(A)mm, 0701 - 0900(B)mm, bush	1pcs
3	14481402035	Ø38(A)mm, 0901 - 1100(B)mm, bush	1pcs
_	14481402043	Ø38(A)mm, 1101 - 1300(B)mm, bush	
S			1pcs
S	14481402051	Ø38(A)mm, 1301 - 1500(B)mm, bush	1pcs
S	14481402060	Ø38(A)mm, 1501 - 1600(B)mm, bush	1pcs
	14481402086	Ø38(A)mm, 1701 - 1800(B)mm, bush	1pcs
S	14481402108	Ø38(A)mm, 1901 - 2000(B)mm, bush	1pcs
S	14481402124	Ø38(A)mm, 2101 - 2200(B)mm, bush	1pcs
s	14481402132	Ø38(A)mm, 2201 - 2300(B)mm, bush	1pcs
	14481402141	Ø38(A)mm, 2301 - 2400(B)mm, bush	1pcs
S	14481402159	Ø38(A)mm, 2401 - 2500(B)mm, bush	1pcs
s	14481402167	Ø38(A)mm, 2501 - 2600(B)mm, bush	1pcs
S	14481402170	Ø38(A)mm, 2601 - 2700(B)mm, bush	1pcs
	14481402180	Ø38(A)mm, 2701 - 2800(B)mm, bush	
S		Ø38(A)mm, 2801 - 2900(B)mm, bush	1pcs
_	14481402190		1pcs
S	14481402200	Ø38(A)mm, 2901 - 3000(B)mm, bush	1pcs
S			

Pull handle, mitred



Item no.:	Description:	Unit:
14402202125	14FF, Ø14(A)x125(B)mm, thread M8	1pcs
14402202300	14FF, Ø14(A)x300(B)mm, thread M8	1pcs
14402202650	14FF, Ø14(A)x650(B)mm, thread M8	1pcs
14402402125	14FF, Ø14(A)x125(B)mm, bush	1pcs
14402402300	14FF, Ø14(A)x300(B)mm, bush	1pcs
14402402650	14FF, Ø14(A)x650(B)mm, bush	1pcs
14422202200	19FF, Ø19(A)x200(B)mm, thread M8	1pcs
14422202300	19FF, Ø19(A)x300(B)mm, thread M8	1pcs
14422202400	19FF, Ø19(A)x400(B)mm, thread M8	1pcs
14422202650	19FF, Ø19(A)x650(B)mm, thread M8	1pcs
14422402200	19FF, Ø19(A)x200(B)mm, bush	1pcs
14422402300	19FF, Ø19(A)x300(B)mm, bush	1pcs
14422402400	19FF, Ø19(A)x400(B)mm, bush	1pcs
14422402650	19FF, Ø19(A)x650(B)mm, bush	1pcs

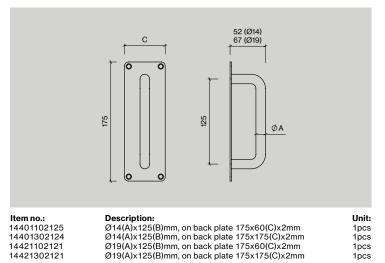
Pull handle, circular



Item no.:	Description:	Unit
14405202124	Ø14(A)x125(B)mm, thread M8	1pcs
14405402123	Ø14(A)x125(B)mm, bush	1pcs
14425202201	Ø19(A)x200(B)mm, thread M8	1pcs
14425402201	Ø19(A)x200(B)mm, bush	1pcs
14465202301	Ø32(A)x300(B)mm, thread M12	1pcs
14465402301	Ø32(A)x300(B)mm, bush	1pcs

Pull handle, straight - on back plate



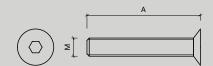


	Description:	
5	Ø14(A)x125(B)mm, on back plate 175x60(C)x2mm	
4	Ø14(A)x125(B)mm, on back plate 175x175(C)x2mm	
ı	Ø19(A)x125(B)mm, on back plate 175x60(C)x2mm	
1	Ø19(A)x125(B)mm, on back plate 175x175(C)x2mm	

Pull handles

accessories

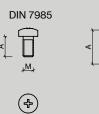
Allen key bolt



Item no.: 14490202405 14490202502 14490202600 14490302604

Description: M8x40(A)mm, DIN 7991 RS A4 M8x50(A)mm, DIN 7991 RS A4 M8x50(A)mm, DIN 7991 RS A4 M8x60(A)mm, DIN 7991 RS A4 M10x60(A)mm, DIN 7991 RS A4 M12x60(A)mm, DIN 7991 RS A4

M6x70(A)mm, w/unbraco




Item no.: 14970602063 14490092201 14490092308

Unit: 1pcs 1pcs 1pcs 1pcs 1pcs 1pcs

Hexagon head bolt

14490402609

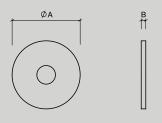
14970602670



Item no.: 14491092808 14491191601

Description: Ø8(A)x80(B)mm

Thrust rose

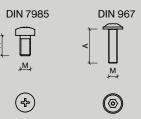




Item no.: 14496002084 14495302009 14496102089 14496102101 14496102127

Description
Ø30(A)x2(B)mm, hole 8.2mm
Ø30(A)x2(B)mm, w/bush, Ø11x21.5mm
Ø50(A)x3(B)mm, hole 8.2mm, f/Ø19-25mm pulls
Ø50(A)x3(B)mm, hole 10.2mm, f/Ø19-25mm pulls
Ø50(A)x3(B)mm, hole 12.2mm, f/Ø32-38mm pulls Unit: 1pcs 1pcs 1pcs 1pcs

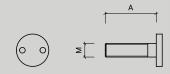
Machine screw



Description: M3x6(A)mm, DIN7985 M5x20(A)mm, f/cabinet handle, DIN967 M5x30(A)mm, f/cabinet handle, DIN967

Unit: 1pcs 1pcs 1pcs

Threaded bolt





Unit: 1pcs Item no.: 14492002306 1pcs

14492002608 14492002900 14492202607 14492202909 14492102301 14492102602 14492102106

Description:

M8x30(A)mm, w/cylinder head (pig nose bolt)

M8x60(A)mm, w/cylinder head (pig nose bolt)

M8x90(A)mm, w/cylinder head (pig nose bolt)

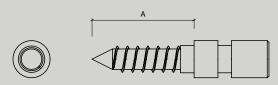
M10x60(A)mm, w/cylinder head (pig nose bolt)

M10x90(A)mm, w/cylinder head (pig nose bolt)

M12x30(A)mm, w/cylinder head (pig nose bolt)

M12x60(A)mm, w/cylinder head (pig nose bolt)

M12x100(A)mm, w/cylinder head (pig nose bolt) Bush head screw f/wood



Item no.: 14495592309 14495592554

Description: Ø10x8x30(A)mm, f/Ø14/19mm pulls Ø10x8x55(A)mm, f/Ø14/19mm pulls

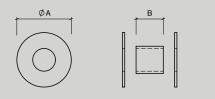
1pcs 1pcs

Bush head bolt

Description:
M8x30(A)mm, f/Ø14/19mm pulls
M8x58(A)mm, f/Ø14/19mm pulls
M8x98(A)mm, f/Ø14/19mm pulls
M8x120(A)mm, f/Ø14/19mm pulls

M10x100(A)mm, f/Ø25/20mm pulls M10x60(A)mm, f/Ø25/20mm pulls M12x100(A)mm, f/Ø32/38mm pulls M12x30(A)mm, f/Ø32/38mm pulls M12x60(A)mm, f/Ø32/38mm pulls

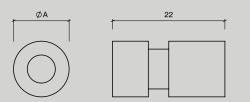
Fittings f/ glass door





Unit:
1set
1set
1set
rose 1set
rose 1set

Bush f/ pulls



Description: Ø10.9(A)x22x5.5mm, f/Ø14/19mm pulls, countersunk Item no.: 14495000002 1pcs 14495492002 Ø19.9(A)x22x10mm, f/Ø32/38mm pulls, countersunk 1pcs

142

Pull handle fixing guide accessories f/ pulls, Ø14 & Ø19mm

	Description	Item no.	Length	Qty
Machine screw	Screw	14490202308 14490202405 14490202502 14490202600 14496002084	30mm 40mm 50mm 60mm Thrust rose, Ø50mm	2 Pcs 2 Pcs 2 Pcs 2 Pcs 2 Pcs 2 Pcs
•	Screw	14490202308 14490202405 14490202502 14490202600	30 40 50 60	2 Pcs 2 Pcs 2 Pcs 2 Pcs 2 Pcs
Pignose bolt	Bolt	14492002306 14492002608	30 60	2 Pcs 2 Pcs
	Timber	14492002900 14496002084	90 Thrust rose, Ø30	2 Pcs 2 Pcs
	*Glas	14496002084 14496500408	Glass fitting f/trust rose	2 Pcs 1 Pcs
VI II	Bolt	14492002306 14492002608 14492002900	30 60 90	2 Pcs 2 Pcs 2 Pcs 2 Pcs
	*Glas	14496500106 14496500301	Glass fitting, Ø14 Glass fitting , Ø19	1 Pcs 1 Pcs
Coach screw	Screw	14495592309	30	2 Pcs
	Bush	14495592554 14495000002 14496002084	55 Thrust rose, Ø30	2 Pcs 2 Pcs 2 Pcs
	Screw	14495592309	60	2 Pcs
	Bush	14495592554 14495000002	80	2 Pcs 2 Pcs
Back to back	Bolt	14491592380 14491592584 14491592983 14491592991	30 58 98 120	2 Pcs 2 Pcs 2 Pcs 2 Pcs 2 Pcs
	Timber	14496002084	Thrust rose, Ø30	4 Pcs
" "	*Glass	14496002084 14496500408	Thrust rose, Ø30	4 Pcs 1 Pcs
	Bolt	14491592380 14491592584 14491592983 14491592991	30 58 98 12	2 Pcs 2 Pcs 2 Pcs 2 Pcs
	*Glass	14496500106 14496500301	Ø14 Ø19	1 Pcs 1 Pcs

*For glass doors with predrilled Ø12mm hole

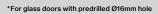
Pull handle fixing guide accessories f/ pulls, Ø25mm

	Description	Item no.	Length	Qty
Machine screw	Screw	14490202308 14490202405 14490202502 14490202500 14496002084	30mm 40mm 50mm 60mm Thrust rose, Ø50mm	2 Pcs 2 Pcs 2 Pcs 2 Pcs 2 Pcs 2 Pcs
	Screw	14490202308 14490202405 14490202502 14490202600	30 40 50 60	2 Pcs 2 Pcs 2 Pcs 2 Pcs 2 Pcs
Pignose bolt	Bolt Timber *Glas	14492002306 14492002608 14492002900 14496002084 14496002084 14496500408	30 60 90 Thrust rose, Ø30 Glass fitting f/trust rose	2 Pcs 2 Pcs 2 Pcs 2 Pcs 2 Pcs 2 Pcs 1 Pcs
⊕	Bolt *Glas	14492002306 14492002608 14492002900 14496500106 14496500301	30 60 90 Glass fitting, Ø14 Glass fitting, Ø19	2 Pcs 2 Pcs 2 Pcs 1 Pcs 1 Pcs
Coach screw	Screw Bush	14495592309 14495592554 14495000002 14496002084	30 55 Thrust rose, Ø30	2 Pcs 2 Pcs 2 Pcs 2 Pcs 2 Pcs
	Screw Bush	14495592309 14495592554 14495000002	60 80	2 Pcs 2 Pcs 2 Pcs 2 Pcs
Back to back	Bolt Timber *Glass	14491592380 14491592384 14491592983 14491592991 14496002084 14496002084 14496500408	30 58 98 120 Thrust rose, Ø30	2 Pcs 2 Pcs 2 Pcs 2 Pcs 2 Pcs 4 Pcs 4 Pcs 1 Pcs
	Bolt *Glass	14491592380 14491592584 14491592983 14491592991 14496500106 14496500301	30 58 98 12 Ø14 Ø19	2 Pcs 2 Pcs 2 Pcs 2 Pcs 2 Pcs 1 Pcs 1 Pcs

*For glass doors with predrilled Ø14mm hole

Pull handle fixing guide accessories f/ pulls, Ø32 & Ø38 mm

	Description	Item no.	Length	Qty
Machine screw	Screw	14490402501 14490402609 14496102127	50 60 Thrust rose, Ø50	2 Pcs 2 Pcs 2 Pcs 2 Pcs
•	Screw	14490402501 14490402609	50 60	2 Pcs 2 Pcs
Pignose bolt	Boit *Glass	14492102301 14492102602 14492102106 14496102127 14496500700	30 60 100 Thrust rose, Ø50 Ø32/38 w/50 rose	2 Pcs 2 Pcs 2 Pcs 2 Pcs 2 Pcs
[5] [1]	Bolt *Glass	14492102301 14492102602 14492102106 14496500505	30 60 100 Ø32/38	2 Pcs 2 Pcs 2 Pcs 2 Pcs
Coach screw	Screw	14491191601 14491191806	60 80	2 Pcs 2 Pcs 2 Pcs
	Bush Thrust rose	14495492002 14496102127	Thrust rose, Ø50	2 Pcs 2 Pcs
	Screw Bush	14491191601 14491191806 14495492002	60 80 Thrust rose, Ø50	2 Pcs 2 Pcs 2 Pcs
Back to back	Bolt *Glass	14491692309 14491692601 14491692104 14496102127 14496500700	30 60 100 Thrust rose, Ø50 Ø32/38 w/50 rose	2 Pcs 2 Pcs 2 Pcs 2 Pcs 2 Pcs 4 Pcs
	Bolt	14491692309 14491692601 14491692104	30 60 100	2 Pcs 2 Pcs 2 Pcs 2 Pcs
	*Glass	14496500505	Ø32/38	1 Pcs





Knob handles

Turn, twist or pull; our family of door knobs offers a solution for every kind of aesthetic and need. Available as part of our Hardware – so named because its products are designed for constant use.

Choose between dummy function (fixed installation for a push/pull effect), with a spindle (for latch and release), on a rose or on a backplate. The options are numerous, and in this section, you'll find an overview of some the possibilities offered within our portfolio of knob handles with its supporting partners.

We're proud to say that pieces like this never need to be bought for a purpose more than once.



Curated collections / Hardware / Knob handles

148 Curated collections / Hardware / Knob handles

	Pair with	14325802381 Rose f/dummy knob Ø50mm w/ snap on cover, CC38mm w/M4 bush	14325902900 Rose f/dummy knob Ø50mm w/ snap on cover, CC30/38mm w/ fixed spindle	14325902101 Rose f/dummy knob Ø50mm, LH, solid, CC30mm w/8x8mm spindle	14325902102 Rose f/dummy knob Ø50mm, RH, solid, CC30mm w/8x8mm spindle	14325902203 Rose f/dummy knob Ø50mm, solid, CC38mm w/8x8mm spindle	14326702900 Rose f/dummy oval 30x65mm, w/ snap on cover, CC50mm w/8x8mm spindle	14326702400 Rose f/dummy oval 30x65mm, solid, CC50mm w/8x8mm spindle
Knob handles								
14171002800 Knob handle Offset dummy w/M6 threaded bolt		•						
14171002908 Knob handle Offset half w/o rose f/8x8mm			•	•	•	•	•	•
14301002800 Cylindrical Knob Handle dummy w/o rose, w/M6		•						
14301002900 Cylindrical Knob Handle w/o rose f/8x8mm			•	•	•	•	•	•
14311002800 Ball knob handle Ø50 half set f/dummy function M6"		•						
14311002900 Ball knob handle half set w/o rose, f/8x8mm	•		•	•	•	•	•	•

150

14355002290 Back plate w/ dummy function w/hole f/cylinder ring, X= 111mm	14355002130 Back plate w/ dummy function, w/thumb turn, X=105mm, 210x60mm	14357502038 LH 14357502020 RH Back plate AE w/ dummy function 175x175x3mm	14357502305 LH 14357502313 RH Back plate CH w/ dummy function 175x175x3mm	14357502151 LH 14357502143 RH Back plate GE w/ dummy function 175x175x3mm	14350202010 Back plate AA w/dummy function 210x60x3mm f/DIN	14350102182 Back plate AA w/dummy function 210x42x3mm f/DIN	14351502010 Back plate AA w/dummy function 210x30x3mm f/DIN
•	•	•	•	•	•	•	•
•	•	•	•	•	•	•	•
•	•	•	•	•	•	•	•
	Back plate w/ dummy function w/hole f/cylinder ring, X= 111mm	Back plate w/ dummy function w/hole f/cylinder ring, X= 111mm Back plate w/ dummy function, w/thumb turn, X=105mm, 210x60mm	Back plate w/ dummy function, w/hole f/cylinder ring, X= 111mm Author from the firm of th	Back plate wf dummy function w/hole f/cylinder ring, X= 111mm Sack plate AE w/ dummy function w/hole f/cylinder ring, X= 111mm Part of the plate and th	Back plate W/ dumny function, w/hole f/oylinder ring, X= 111mm	Back plate W/ dummy function, whole (Vg/inder) and the plate (February 1997) and the plate (Febr	Back plate w/ dummy function (ing. X- 111mm) 4837502249 RH Back plate A/ dummy function (ing. X- 111mm) Back plate A/ dummy function (ing. X- 111mm) 175x175x3mm 175x175x3mm 175x175x3mm 175x175x3mm 210x60x3mm 210x60x3mm <td< td=""></td<>

Please note: 175x175mm back plate illustrations are shown in right hand (RH).

Back plates

Our lever handles find a supportive partner in the matching back plate by Knud Holscher. Beautifully proportioned, with a long section below the handle to support a hand pushing the door open, our plates are also realised in our signature satin stainless steel.

The finish is achieved through a laborious – but very worthwhile! – process of grinding and polishing four times.



SKA back plates	210x60x2mm	210x30x3mm, narrow	175x175x2mm, square*
Blind	14370102008	14366002015	14377602006
AE w/lever hole X=105 mm	14365002011	14366002023	14367502020 RH 14367502038 LH
CE CF w/ oval cylinder & lever hole	14365002097	14366002097 X=105 14366002031 X=115	14367502101 RH X=105 14367502119 LH X=105
CH w/round cylinder & lever hole	14365002291		14367502305 RH 14367502313 LH
CH w/round cylinder w/o lever hole	14365002280		14377602305 RH 14377602313 LH
CH w/ 2x round cylinder holes X=111	14365002170		14367502211 RH 14367502311 LH
GF w/thumb turn X=105	14365002100	14366002066	14367502250 RH 14367502350 LH
GE w/thumb turn & lever hole X=105	14365002135	14366002135 X=105 14366002040 X=115	14367502143 RH 14367502151 LH
Toilet indicator w/ thumb turn VE5V90 X=105	14365002453		0 14367502461 RH 14367502470 LH
Toilet indicator w/ marking TE5V90 X=105	14365002411		14367502429 RH 14367502437 LH

DIN back plates	210x60x2mm	210x42x2mm	170x60x2mm	175x175x2mm, square*	175x175x2mm, square*
Blind	14370102008	14360102100	14361502005	14377602006	
AA w/lever hole	14360202012	14360102101	14361502010	14362502021 RH 14362502030 LH	14363602020 RH 14363602038 LH
W/PZ cylinder	14360202205 X=55 14360202250 X=70 14360202292 X=72 14360202381 X=88 14360202211 X=92	14360102355 X=55 14360102365 X=70 14360102372 X=72 14360102385 X=88 14360102395 X=92	14361502974 X=55 14361502280 X=70 14361502290 X=72 14361502383 X=88 14361502292 X=92	14362502205 X=55 RH 14362502213 X=55 LH 14362502213 X=72 RH 14362502315 X=72 LH	14363602305 X=72 RH 14363602313 X=72 LH
Toilet indicator VA8L90	14360202450 X=55 143602022453 X=57 143602022450 X=63 143602022454 X=72 14360202551 X=78	14360102455, X=55 14360102457 X=57 14360102463 X=63 14360102472 X=72 14360102478 X=78	14361502455 X=55 14361502457 X=57 14361502457 X=57 14361502463 X=63 14361502472 X=72 14361502516 X=78	14362502477 X=63 RH 14362502476 X=63 LH 14362502480 X=72 RH 14362502498 X=72 LH	14363602569 X=78 RH 14363602577 X=78 LH
Toilet indicator TB8L90	14360202403 X=55 14360202407 X=57 14360202409 X=63 14360202411 X=72 14360202519 X=78	14360102405 X=55 14360102407 X=57 14360102410 X=63 14360102413 X=72 14360102417 X=78	14361502405 X=55 14361502407 X=57 14361502410 X=63 14361502413 X=72 14361502417 X=78	14362502441 X=63 RH 14362502445 X=63 LH 14362502447 X=72 RH 14362502455 X=72 LH	14363602526 X=78 RH 14363602534 X=78 LH
W/oval key hole	14360202050 X=57 14360202055 X=72 14360202060 X=92	14360102256 X=57 14360102272 X=72 14360102292 X=92	14361502050 X=57 14361502052 X=72	14362502105 X=57 RH 14362502110 X=57 LH 14362502115 X=72 RH 14362502120 X=72 LH	14363602062 X=72 RH 14363602071 X=72 LH

*Square 175x175mm back plate illustrations are shown in right hand (RH).

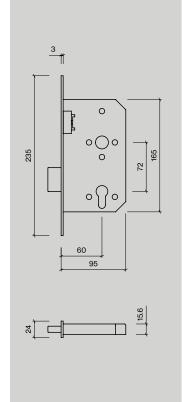
Curated collections / Hardware / Back plates

Locks and hinges

Our locks and hinges are realised in tough, hardworking materials – to be used, turned, pulled, pushed, pressed, flipped and hung from, forever.

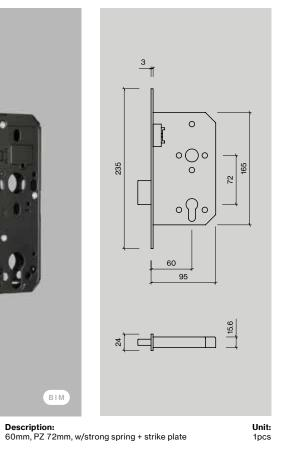
Dead lock, round







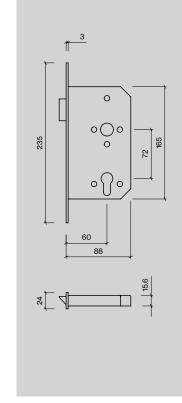
Dead lock, square



Latch lock, round

Item no.: 14921602600



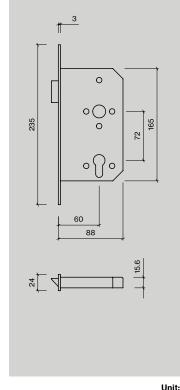


Description: 60mm, w/strong spring + strike plate

Description: 60mm, PZ 72mm, w/strong spring + strike plate

Latch lock, square



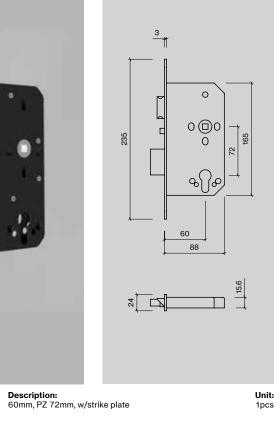


no.: Description: 1502600 60mm, w/strong spring + strike plate

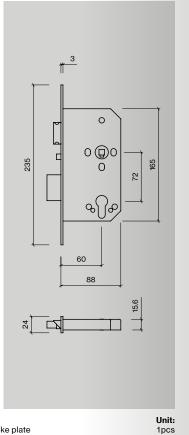
1pcs

14921402600

Panic lock, round



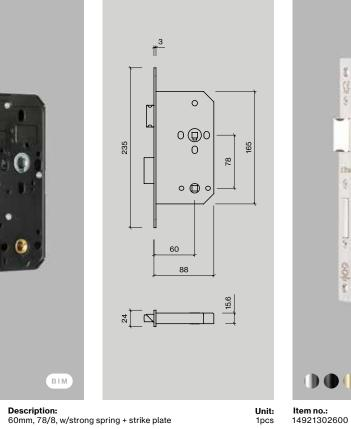






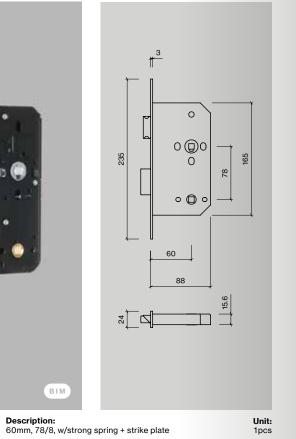
Item no.: 14925002600



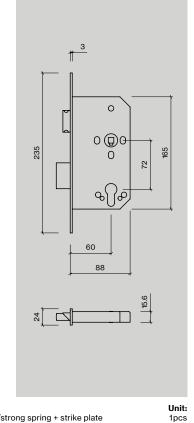




WC lock, square

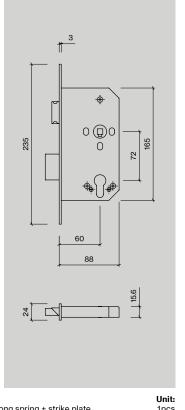








Sash lock, square



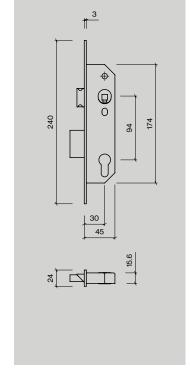
Item no.: 14921002600

Description: 60mm, PZ 72mm, w/strong spring + strike plate

Description: 60mm, PZ 72mm, w/strong spring + strike plate

Sash lock, narrow



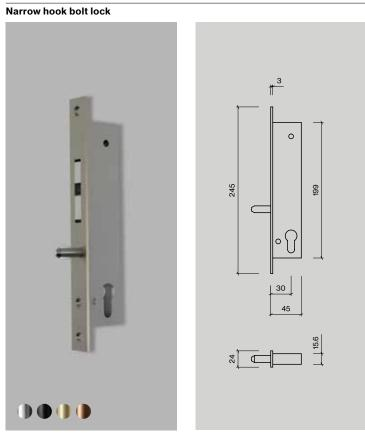


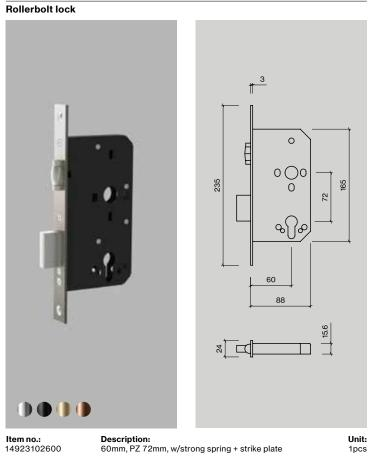
Item no.: 14921102030

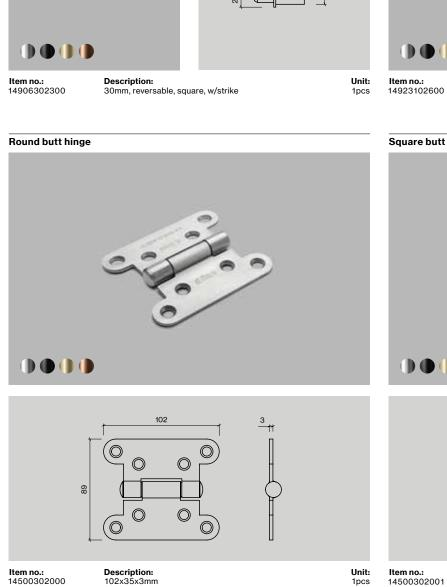
Description: 30mm, KA 92mm Strike plate f/narrow sash lock

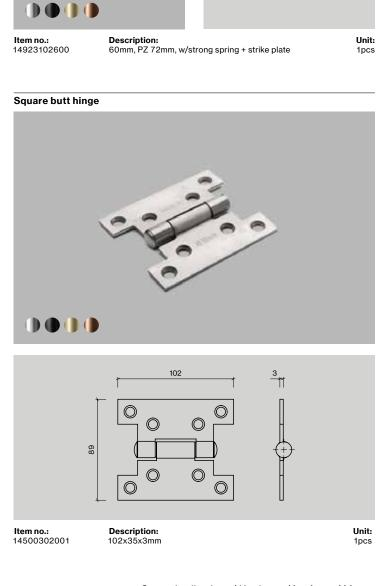
Unit: 1pcs 1pcs

Item no.: 14921202600











Door closers

We have worked with leading door control experts because we believe that every one of a building's practical details should be a perfectly performing whole, so their unseen elements - however microscopic - should be of the very best quality and design.

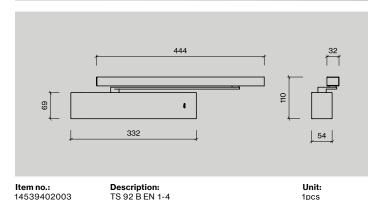
This means we can provide a small programme of door closers, to meet the need of internal doors across the world.

The external design and finish has been created for d line by Knud Holscher, who designed our launch collection back in 1971. Like every d line product, these designs are minimal and enduring, handcrafted in superb quality materials to superb quality standards.

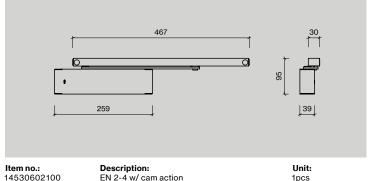
- Knud Holscher design
- dormakaba advanced technology (item 14539402003)
- AISI 316 stainless steel
- CE-certified (all); certifire-certified (item 14539402003)
- Swift, simple installation





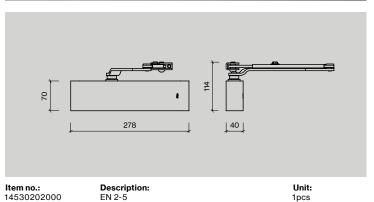






Rack-and-pinion door closer

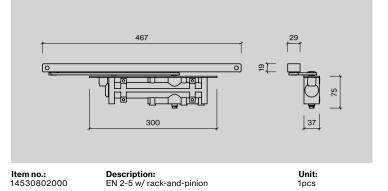




Concealed door closer

Sliding channel door closer






162 Curated collections / Hardware / Door closers Curated collections / Hardware / Door closers

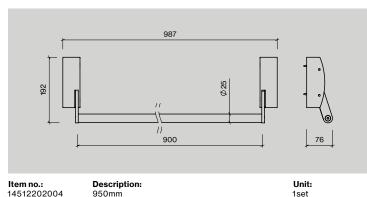
Panic exit devices

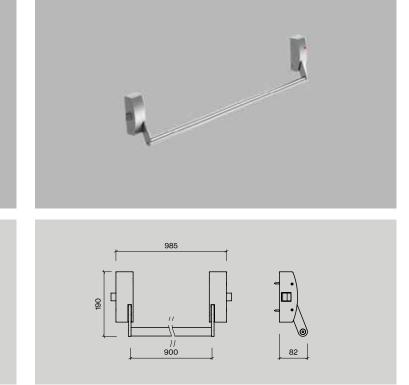
Our panic hardware is designed to provide building occupants fast and easy egress in an emergency.

Our solutions conform with the highest industry standards, to provide safety and security in any given situation. The pieces are manufactured in the stainless steel AISI316 and comes with a 20-year guarantee on the stainless steel parts.

One point locking w/ PZ push bar

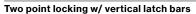




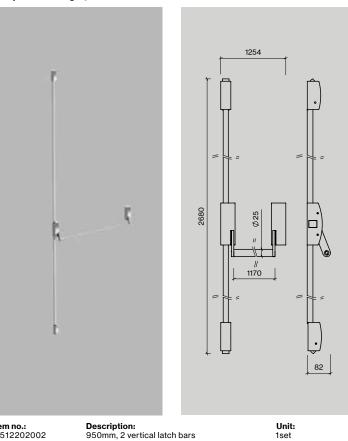


Description: 950mm, 1 horizontal latch bar

One point locking w/ horizontal latch bar




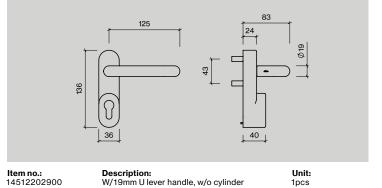
Item no.: 14512202002



External locking attachment

Item no.: 14512202001



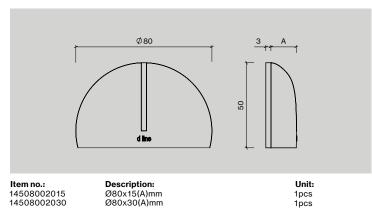


Curated collections / Hardware / Panic exit devices

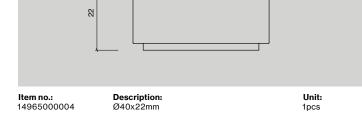
The discreet, minimalist and simple design compliments both the modern and classic home. The door stops are manufactured in the highest quality stainless steel, requires low maintenance and comes with a 20-year guarantee on the steel parts. Each piece also comes with all the relevant screws and fixing accessories for correct installation.

Floor door stop turtle




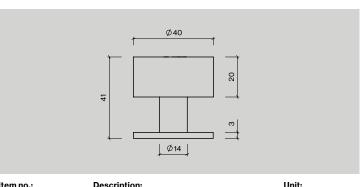






Floor door stop Ø40x40mm

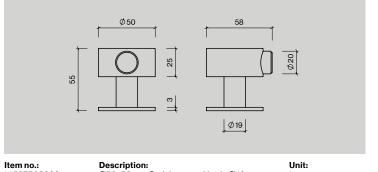




Description: Ø40x40mm, stainless steel body Ø14mm Item no.: 14507002006

Floor door stop w/magnet



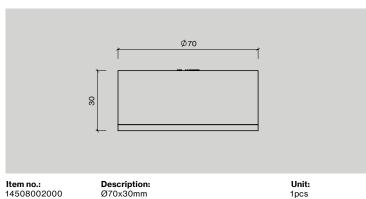


Description: Ø50x56mm, Stainless steel body Ø19mm 14507502009

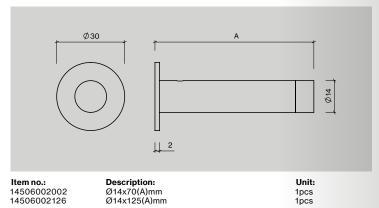
Curated collections / Hardware / Door stops Curated collections / Hardware / Door stops

167









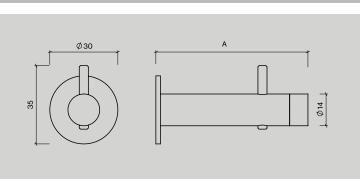




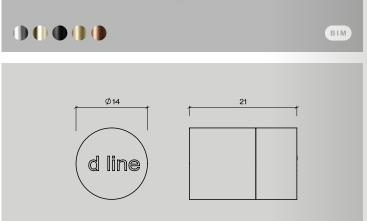
Description: Ø14x21mm


Wall door stop Ø14x21mm

Item no.: 14505002009



Item no.: 14506502005 14506502126 Description: Ø14x70(A)mm Ø14x125(A)mm Unit: 1pcs 1pcs





Unit: 1pcs

Item no.: 14505502001

Description: Ø20x31mm



Window handles & accessories

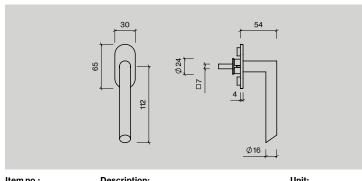
Everything stems from our first designs and the bend in the handle. Remaining true to our roots, we continue the d line curved iconography through our designs for everything, from handles to hooks, door pulls to window handles.

Staying true to our production principles, our Knud Hoslcher window handles are formed in AISI 316 stainless steel, and to show our faith in them, we offer a 20-year guarantee.

FF window handle w/ snap on cover





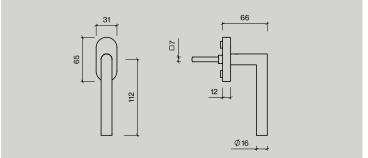


Item no.: 14542302038

Description: 16FF, 90/135/180°, 30x65mm, CC43mm

FFG window handle w/ snap on cover



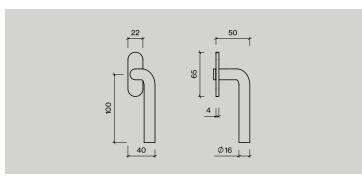


Item no.: 14542402040

Description: 16FFG, 90°/180°, high rose, 65x30mm, 7x7mm, L=45mm

LF window handle w/ snap on cover



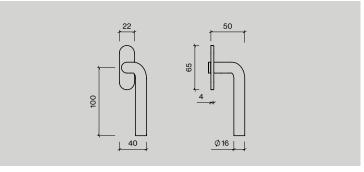


Item no.: 14541802020 14541802050

Description: 16LF, right hand, 22x65mm, CC43mm 16LF, left hand, 22x65mm, CC43mm

LF window handle w/ solid rose






Item no.: 14541602021 14541602039 **Description:** 16LF, right hand, 22x65mm, CC43mm 16LF, left hand, 22x65mm, CC43mm

1pcs 1pcs

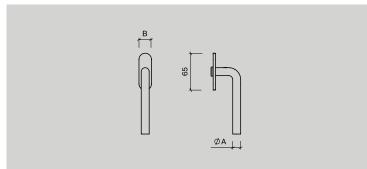
L window handle w/ snap on cover

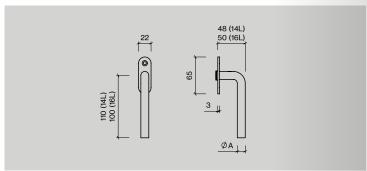




Item no.: 14540002000 14541102001

L window handle w/ solid rose






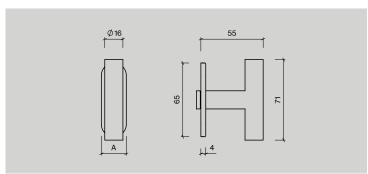
Item no.:	Description:	Unit
14540102800	14L (A), 22(B)x65(C)mm, CC43mm	1pcs
14540102801	14L (A), 30(B)x65(C)mm, CC43mm	1pcs
14541202000	16L (A), 22(B)x65(C)mm, CC43mm	1pcs
14541202804	16L (A), 30(B)x65(C)mm, CC43mm	1pcs
14542002027	16L (A), 90°/180°, 30(B)x65(C)mm, CC43mm	1pcs
14542002035	16L (A), 90/135/180°, 30(B)x65(C)mm, CC43mm	1pcs
14542002040	16L (A), 90°/180°, high rose, 30(B)x65(C)mm, 7x7mm, L=45mm	1pcs

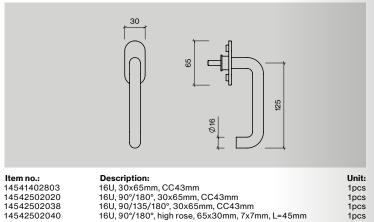
Description: 14L (A), 22x65mm, CC43mm 16L (A), 22x65mm, CC43mm

T window handle w/ snap on cover









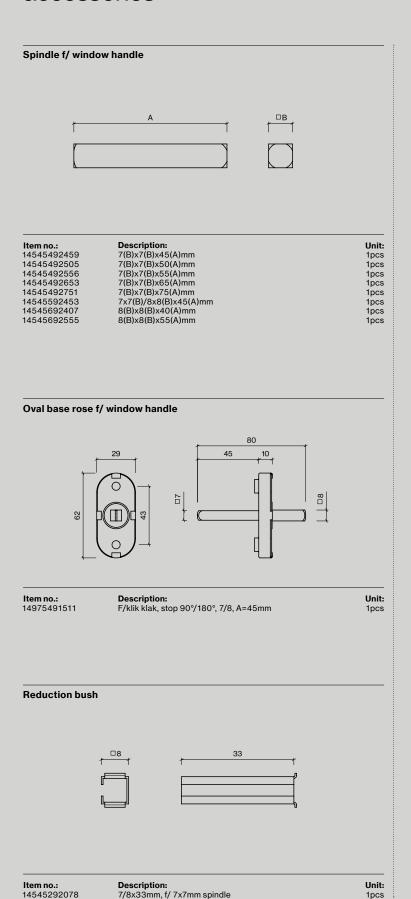
Item no.: 14544002000 14544002806

Description: 16T, 22(A)x65mm, CC43mm 16T, 30(A)x65mm, CC43mm

1pcs

Description:16U, 30x65mm, CC43mm
16U, 90°/180°, 30x65mm, CC43mm
16U, 90°/15/180°, 30x65mm, CC43mm
16U, 90°/180°, high rose, 65x30mm, 7x7mm, L=45mm Item no.: 14541402803 14542502020 14542502038


Window handles accessories



Tools and fixing accessories

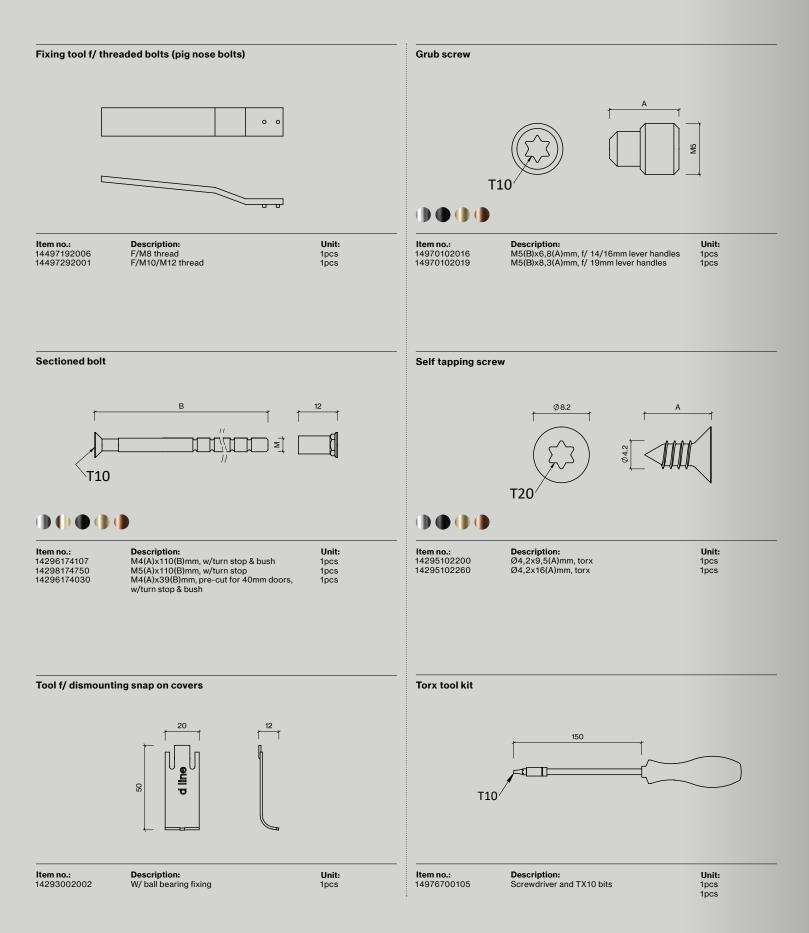
In their technical design, installation and maintenance of our products are key focuses, to meet the need of installers and clients, because we know the value of short installation times, while achieving precision.

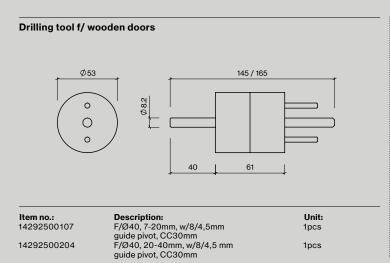
For a swift and simple mounting, we offer a range of tools and fixing accessories that meet these high standards and principles.



Tools and fixing

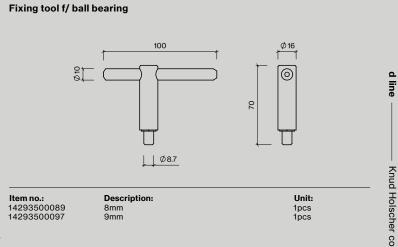
accessories






1pcs

14292500204





Architect Marks Barfield Architects

LocationCambridge,
United Kingdom

Year 2019

Amenities

Amenities
Atrium Cafe Teaching
Prayer Hall
Portico
Ablutions
Community Garden
Islamic Garden

Cambridge Central Mosque


Curated collections Curated collections Curated collections 181

"We didn't want to create a replica or pastiche of something that existed elsewhere. The opportunity to do something English, British, excited us. Now that there is a significant Muslim community it's time to work out what it means to have an English mosque."

- David Marks









The Cambridge Central Mosque is an extraordinary building that fuses traditional and modern architecture. The thought behind it was to create a British mosque for the 21st century, and the architects found inspiration in both Islamic and English religious architectural traditions. Marks Barfield Architects won the competition to design the building in 2009, and their concept was to


The mosque also strives to be as green as possible and sustainability was taken into consideration when this space was built. The large skylights in the roof of the building provides natural light all year round, and it is supplemented by low energy LED bulbs. There is also solar panels on the roof and heat pumps that create more energy than they use, to keep the carbon footprint as low as possible.

Within the building, d line products from the Knud Holscher collection has been used. The pull and lever handles in real satin brass finish is stunning against the mix of dark and light wood, that is dominant in the mosque. The Cambridge Central Mosque was also recently nominated for the RIBA Stirling Prize, together with six other buildings.

create a calm oasis with a lot of green areas.

Cambridge **Central Mosque**


Curated collections Curated collections



Realised in satin brass, these pulls will patinate beautifully to become uniquely special over time. P. 190 Hardware

"I do not feel certain until I have confronted my initial solution with other solutions, although in fact the first solution often proves to be the right one"

- Arne Jacobsen





Curated collections



For more than half the 20th century, the architect and designer Arne Jacobsen (1902-1971) was the driving force of Danish design and architecture. Today, over 50 years following his death, his work is still considered the epitome of Danish design, both within Denmark and by the world outside it.

Iconic, timeless and classically elegant



12404201030 Lever handle AJ97, small. polished brass Although primarily an architect, Arne Jacobsen possessed a design ethos that saw a finished house as dependent on every detail within it being in place. This moved him into furniture, lighting, textiles and products, to achieve total realisations whose coherence today mark them as icons.

One of the most distinguished examples of this thinking is the SAS Royal Hotel in Copenhagen – now called the Radisson Blu Royal Hotel – which opened in 1960, and in which Jacobsen designed absolutely everything. This included several significant and now-celebrated pieces, from the Egg and Swan chairs to his straight-lined stainless steel cutlery to the d line Arne Jacobsen lever handle.

Jacobsen intuitively scanned the outer limitations of the form of an idea, its technology and its material, and this is the unique approach that he applied to the lever handle, which was designed around the shape of a palm's grip. Fluid and flexible, it is as fitting in a corporate building as in a high-end condo, a residence, or in a resort.

The Arne Jacobsen Collection includes this handle, as well as the designer's simple thumb turns and toilet indicators.

sned brass technology and its material, and this is

Curated collections Curated collections 18

Hardware

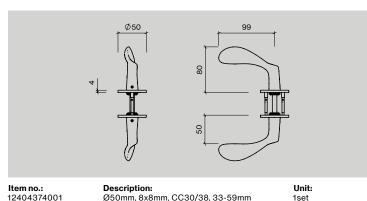
The unique d line ball bearing system along with a 20-year product guarantee is a testament to the enduring design and strength of one of the most iconic lever handles in the world.

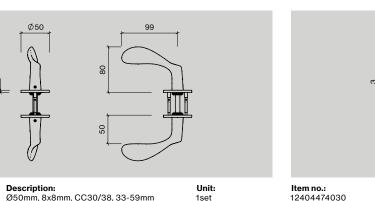
AJ97, small, is as standard designed for internal doors, whereas AJ111, large, is designed for external doors. However, both sizes are applicable for both internal and external use. Choose between our signature satin stainless steel, polished brass, or a variety of PVD and powder coated finishes.

Even across collections we ensure that the colours and finishes match. We grind and polish our products by hand 4 times to reach our satin brushed or polished signature finishes. For the Arne Jacobsen collection, we recommed that you pair the pieces with our Knud Holscher designed back plates, key escutcheons, cylinder escutcheons or any other complimentary hardware items for doors.

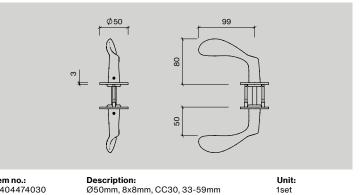
Lever handle AJ97, small w/ snap on cover





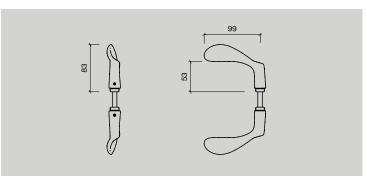






Lever handle AJ97, small w/o rose

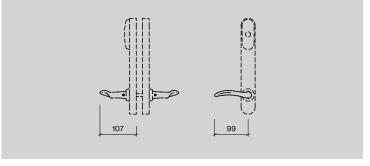




Description: 8x8mm, 33-59mm

Lever handle AJ97, small f/ Salto electronic lock





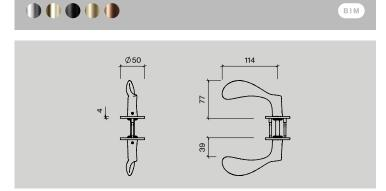
Item no.: 12404074911

Description: Lever handle set w/o rose f/ XS4 Original

Curated collections / Hardware

193

Lever handle AJ111, large w/ snap on cover

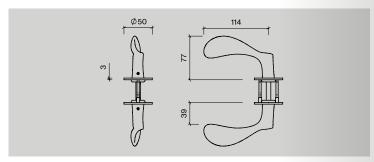


Item no.: 12405374003

Description: Ø50mm, 8x8mm, CC30/38, 33-59mm

Lever handle AJ111, large w/ solid rose



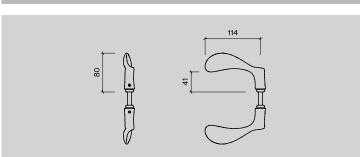


Item no.: 12405474030 12405474038

Description: Ø50mm, 8x8mm, CC30, 33-59mm Ø50mm, 8x8mm, CC38, 33-59mm

Lever handle AJ111, large w/o rose



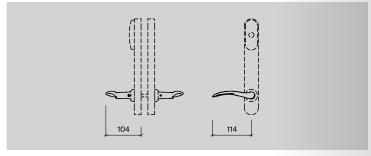


Item no.: 12405074011

Description: 8x8mm, 33-59mm

Lever handle AJ111, large f/ Salto electronic lock





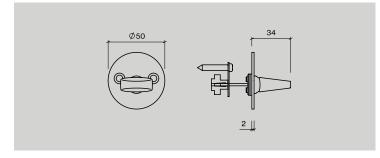
Item no.: 12405074911

Unit: 1set

Description:Lever handle set w/o rose f/ XS4 Original & One (lock not included)

Thumb turn w/ solid rose



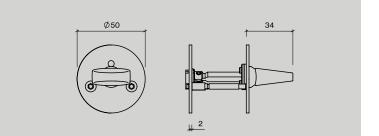


Item no.: 06191702130

Description: Ø50mm, CC30mm, Assa

Toilet indicator w/ solid rose



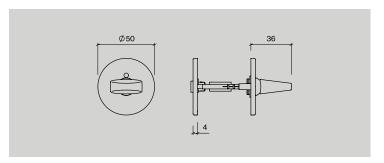


Item no.: 06203202030 06203202202 06203202038

Description: 5V90, CC27mm, Boda 5V90, CC30mm, Assa 8L90, CC38mm, DIN

Toilet indicator w/ snap on cover





Item no.: 06203202380

Description: 8L90, CC38mm, DIN

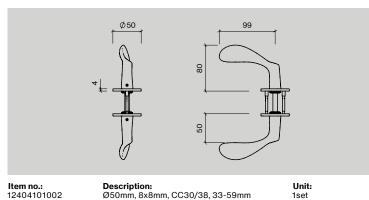
Unit: 1set

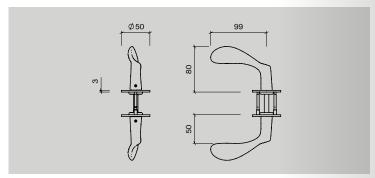
192 Curated collections / Hardware Curated collections / Hardware


Unit: 1set

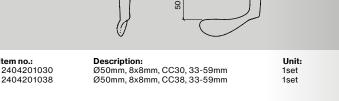







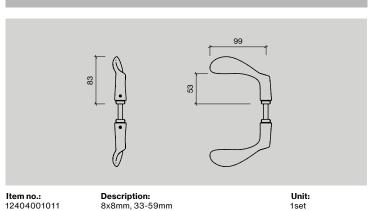


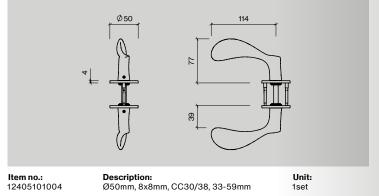





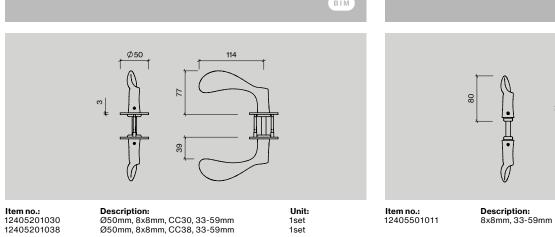


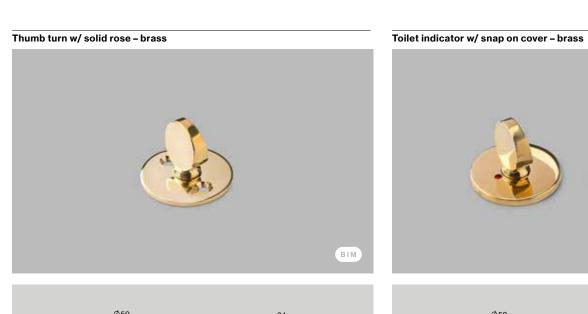


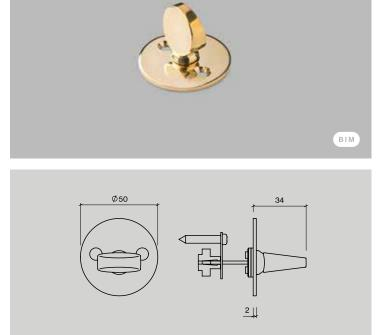






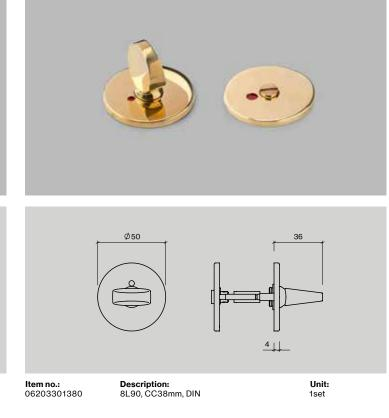






Description: Ø50mm, CC30mm, Assa

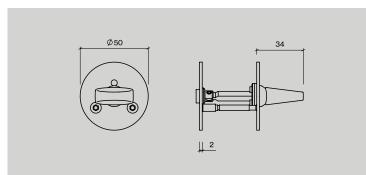
Item no.: 06191801131



Lever handle AJ111, large w/o rose - brass

Toilet indicator w/ solid rose - brass






Item no.: 06203301090 06203301207 06203301038 **Description:** 5V90, CC27mm, Boda 5V90, CC30mm, Assa 8L90, CC38mm, 34-45 mm

Unit: 1set 1set 1set





ArchitectArne Jacobser

LocationCopenhagen
Denmark

Year 1960

Amenities
Hotel rooms
Bar
Restaurant

Gym

Meeting rooms

SAS Royal Hotel

Curated collections Curated collections Curated collections

In July 1960 the SAS Royal Hotel opened in Copenhagen as the world's first design hotel. Now known as the Radisson Blu Royal Hotel, it was the embodiment of Arne Jacobsen's whole-picture approach to architecture and design.









mere 20 minutes.

Jacobsen received the brief in 1955 from Scandinavian Airlines System (SAS) to build the first hotel of its kind and set Copenhagen up as the Nordic gateway for the new tourists travelling from America. The hotel was to act as a terminal in the city centre, with guests whisked direct from its cocktail lounge to Kastrup Airport in a

The glassy horizontal box, topped with an 18-storey vertical one, was a tower of translucence that reflected and blended into the sky around it, somehow merging into its low-rise city home.

Jacobsen designed everything within the hotel's 22 floors - his hand was seen in furniture, carpets, curtains, wine glasses,

cutlery, signage and, of course, the timeless lever handles still made by d line. Today, only room 606 remains as it stood in 1960, and it has fully functioned as a guest room until recently.


The AJ lever handle endures too. The original pieces still remains in place in room 606 as well as in several of the bathrooms across the hotel

SAS Royal Hotel

Curated collections Curated collections

203

Project:



Room 606 – and the SAS Royal Hotel itself – dates from 1960 and endures as a living homage to the age of quality.

P. 210 Hardware


d line has a phenomenal history, and we're honoured to be a part of its illustrious series of architectural design handles. Our brand principles also align very closely with d line's: the emphasis on quality, endurance, innovation and sustainability.

Tom Dixon



Tom Dixon collection









Inflation, innovation, collaboration

Together with British designer Tom Dixon we've developed Fat, a line of architectural ironmongery pieces.

The collection comprises a lever handle, key escutcheon and thumb turn, as well as a door knocker, pull handles and door stop. Like the rest of the d line portfolio, each piece is minimalist enough to be timeless in its design, its beauty coming from its rounded profile and inflated silhouette, rather than from superfluous details. The pieces are enduringly crafted in the highly resilient AISI 316 stainless steel preferred by d line and enhanced by a tight edit of colour finishes for different expressions in aesthetics.

Tom Dixon describes door handles as having "a particularly difficult and hyper-functional set of challenges, because they've evolved rather than being designed." He observes that often designer handles are less functional than traditional ones, because a handle is something with which there's little

to be done to affect the aesthetic beyond what's come before. The challenge for him and his studio, therefore, has been the creation of something that functions well, yet looks distinctively different from what's already out there.

Having applied what Tom calls a 'fat edge' or 'fat profile' to several different objects in development at Tom Dixon Studio, the designer had already been using the word 'fat' to imply generosity and softness of form. So, with the studio's move into architectural ironmongery, and with the same 'inflation' process applied to a regular handle, the name again relates. The result lacks any trace of sharpness or angularity and is a collection of pumped-up pieces that are simply 'fatter' than the norm.

From left to right; the Fat lever handle in brass, stainless steel and electric blue.

206 Curated collections Curated collections



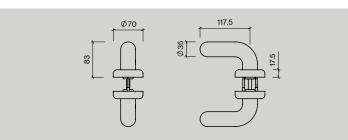
Hardware

The Fat collection is available in charcoal, electric blue, polished brass, as well as satin stainless steel.

As with most of our products, this collection is sustainably produced in non-corrosive AISI 316 stainless steel, as the strongest, most hard wearing steel for these types of purposes. The pieces are also available in solid, polished brass that uniquely patinates over time.

Today our commitment to sustainability exists as a 20-year product guarantee, and a five-year guarantee on the colour finish. This commitment extends to responsible sourcing of our steel, to low-emission hand assembly and to a lean factory that never produces more than what is needed.

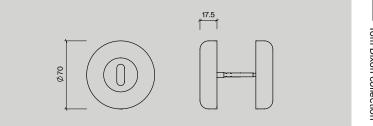




Item no.:	Description:	Unit:
12900702001	Ø70mm rose, pair, 8x8mm, CC30/38mm, 33-59mm, satin stainless steel	1set
129007P4001	Ø70mm rose, pair, 8x8mm, CC30/38mm, 33-59mm, PVD charcoal	1set
179007F1001	Ø70mm rose, pair, 8x8mm, CC30/38mm, 33-59mm, electric blue	1set
15900701001	Ø70mm rose, pair, 8x8mm, CC30/38mm, 33-59mm, polished brass	1set

Fat key escutcheon



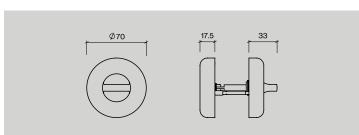


Item no.: 12900102001 Ø70x17.5mm, CC27/38mm, satin stainless steel 129001P4001 179001F1001 Ø70x17.5mm, CC27/38mm, PVD charcoal Ø70x17.5mm, CC27/38mm, electric blue 15900101001 Ø70x17.5mm, CC27/38mm, polished brass

Unit: 1set 1set 1set 1set

Fat toilet indicator

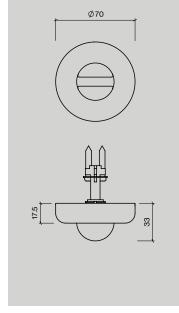




Item no.:	Description:	Unit:
12901202000	5V90, Ø70mm, CC30mm, satin stainless steel	1set
129012P4000	5V90, Ø70mm, CC30mm, PVD charcoal	1set
179012F1000	5V90, Ø70mm, CC30mm, electric blue	1set
15901201000	5V90, Ø70mm, CC30mm, polished brass	1set
12901202101	8L90, Ø70mm, CC38mm, satin stainless steel	1set
129012P4101	8L90, Ø70mm, CC38mm, PVD charcoal	1set
179012F1101	8L90, Ø70mm, CC38mm, electric blue	1set
15901201101	8L90, Ø70mm, CC38mm, polished brass	1set

Fat thumb turn





Item no.: 12901302000 129013P4000 15901301000

Description: Ø70mm, CC27/30/38 mm, satin stainless steel Ø70mm, CC27/30/38 mm, PVD charcoal Ø70mm, CC27/30/38 mm, electric blue Ø70mm, CC27/30/38 mm.polished brass

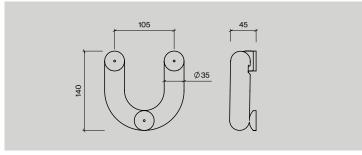
Unit: 1pcs 1pcs 1pcs 1pcs 1pcs

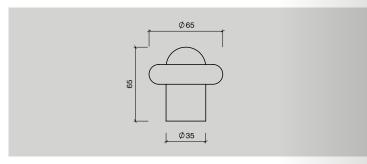
210

BIM









item no.:	
1290110	2000
129011P	4000
179011F	1000
1590110	1000

Description: 140x140x46mm, satin stainless steel 140x140x46mm, PVD charcoal 1pcs 1pcs 140x140x46mm, electric blue 140x140x46mm, polished brass 1pcs 1pcs

Item no.: 12901402000 129014P4000 179014F1000 15901401000

BIM

Description: 65x65mm, f/ floor, satin stainless steel 65x65mm, f/ floor, PVD charcoal 65x65mm, f/ floor, electric blue 65x65mm, f/ floor, polished brass

Item no.: 12900902070 12900802070 129009P4070 129008P4070 179008F1070 15900901070

Description: Ø35x70mm, thread, satin stainless steel Ø35x70mm, bush, satin stainless steel 1pcs 1pcs 1pcs 1pcs 1pcs Ø35x70mm, thread, PVD charcoal Ø35x70mm, bush, PVD charcoal Ø35x70mm, thread, electric blue Ø35x70mm, bush, electric blue Ø35x70mm, thread, polished brass 1pcs 1pcs Ø35x70mm, bush, polished brass

0



Fat pull handle, medium

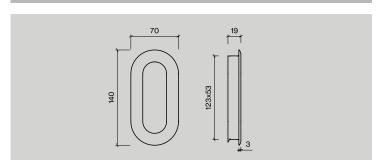
BIM


Description: Ø35x140mm, thread, satin stainless steel Ø35x140mm, bush, satin stainless steel Ø35x140mm, thread, PVD charcoal Ø35x140mm, bush, PVD charcoal Ø35x140mm, thread, electric blue Ø35x140mm, bush, electric blue Ø35x140mm, thread, polished brass Ø35x140mm, bush, polished brass

Fat flush pull handle, oval









212

Item no.: 12901002100 129010P4100 179010F1100 15901001100

Description: 140x70mm, satin stainless steel 140x70mm, PVD charcoal 140x70mm, electric blue 140x70mm, polished brass

1pcs 1pcs 1pcs 1pcs Item no.: 12901002000 129010P4000 179010F1000 15901001000

Description: Ø70mm, satin stainless steel Ø70mm, PVD charcoal Ø70mm, electric blue Ø70mm, polished brass

1pcs 1pcs 1pcs 1pcs

1pcs 1pcs 1pcs

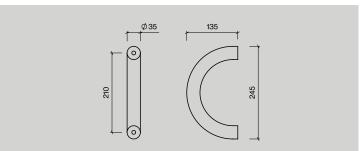
1pcs

Fat pull handle, large

15900801070

Fat pull handle, small







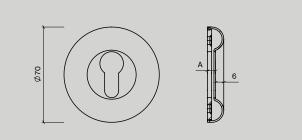
Item no.:	Description:	Unit
12900902210	Ø35x210mm, thread, satin stainless steel	1pcs
12900802210	Ø35x210mm, bush, satin stainless steel	1pcs
129009P4210	Ø35x210mm, thread, PVD charcoal	1pcs
129008P4210	Ø35x210mm, bush, PVD charcoal	1pcs
179009F1210	Ø35x210mm, thread, electric blue	1pcs
179008F1210	Ø35x210mm, bush, electric blue	1pcs
15900901210	Ø35x210mm, thread, polished brass	1pcs
15900801210	Ø35x210mm, bush, polished brass	1pcs

Curated collections / Hardware









m no.:	Description

12900302060 129003P4060 179003F1060 15900301060

12900302080 129003P4080 179003F1080 Internal, 8mm(A), Ø70mm, CC38, PVD charcoal Internal, 8mm(A), Ø70mm, CC38, electric blue 15900301080 Internal, 8mm(A), Ø70mm, CC38, polished brass

12900602080 129006P4080 179006F1080 15900601080

12900602110 129006P4110 179006F1110 15900601110 Internal, 6mm(A), Ø70mm, CC38, satin stainless steel Internal, 6mm(A), Ø70mm, CC38, PVD charcoal Internal, 6mm(A), Ø70mm, CC38, electric blue

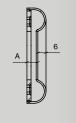
Internal, 6mm(A), Ø70mm, CC38, polished brass Internal, 8mm(A), Ø70mm, CC38, satin stainless steel

External, 8mm(A), Ø70mm, CC38, satin stainless steel External, 8mm(A), Ø70mm, CC38, PVD charcoal External, 8mm(A), Ø70mm, CC38, electric blue External, 8mm(A), Ø70mm, CC38, polished brass

External, 11mm(A), Ø70mm, CC38, satin stainless steel External, 11mm(A), Ø70mm, CC38, PVD charcoal External, 11mm(A), Ø70mm, CC38, electric blue External, 11mm(A), Ø70mm, CC38, polished brass

1pcs

179005F1130



Unit:

1pcs

1pcs 1pcs

1pcs

1pcs

1pcs

1pcs

1pcs

1pcs 1pcs

1pcs

1pcs

1pcs

1pcs

1pcs

1pcs

1pcs

1pcs

1pcs

1pcs

15900201080 Internal, 8mm(A), Ø70mm, CC30, polished brass 12900502060 External, 6mm(A), Ø70mm, CC30, satin stainless steel 1pcs 129005P4060 External, 6mm(A), Ø70mm, CC30, PVD charcoal External, 6mm(A), Ø70mm, CC30, electric blue 1pcs 179005F1060 1pcs 15900501060 External, 6mm(A), Ø70mm, CC30, polished brass 1pcs


12900502080 External, 8mm(A), Ø70mm, CC30, satin stainless steel External, 8mm(A), Ø70mm, CC30, PVD charcoal External, 8mm(A), Ø70mm, CC30, electric blue 129005P4080 179005F1080 External, 8mm(A), Ø70mm, CC30, polished brass

12900502110 External, 11mm(A), Ø70mm, CC30, satin stainless steel 129005P4110 179005F1110 External, 11mm(A), Ø70mm, CC30, PVD charcoal External, 11mm(A), Ø70mm, CC30, electric blue 15900501110 External, 11mm(A), Ø70mm, CC30, polished brass 12900502130 External, 13mm(A), Ø70mm, CC30, satin stainless steel 129005P4130 External, 13mm(A), Ø70mm, CC30, PVD charcoal

External. 13mm(A), Ø70mm, CC30, electric blue

15900501130 External, 13mm(A), Ø70mm, CC30, polished brass 12900502160 External, 16mm(A), Ø70mm, CC30, satin stainless steel 129005P4160 External, 16mm(A), Ø70mm, CC30, PVD charcoal 179005F1160 External, 16mm(A), Ø70mm, CC30, electric blue External, 16mm(A), Ø70mm, CC30, polished brass 15900501160 12900502180 External, 18mm(A), Ø70mm, CC30, satin stainless steel

1pcs 129005P4180 External, 18mm(A), Ø70mm, CC30, PVD charcoal 1pcs 179005F1180 External, 18mm(A), Ø70mm, CC30, electric blue External, 18mm(A), Ø70mm, CC30, polished brass 15900501180 1pcs 12900502210 External, 21mm(A), Ø70mm, CC30, satin stainless steel 1pcs 1pcs 129005P4210 External, 21mm(A), Ø70mm, CC30, PVD charcoal External, 21mm(A), Ø70mm, CC30, electric blue External, 21mm(A), Ø70mm, CC30, polished brass 179005F1210 15900501210





Interior designer Détail Studio

2021

216

Concept store

Brudey Sneakers

Family

Curated collections **Curated collections**

The electric blue lever handle from the Fat collection is an impeccable detail on the mirrored doors in the shop, and the radiant colour creates a fantastic contrast together with the overall neutral colour palette.









Brudey Sneakers Family

Futuristic shapes with a touch of electric blue

In the small french village of Angoulême, France the newly opened concept store Brudey Sneakers Family, can be found. The store is completely dedicated to sneakers, where they offer limited edition collections and exclusive models. The selection of sneakers is just as impressive as the stores interior design; futuristic minimalism with curved lines and rounded shapes. Electric blue is the theme throughout the entire space, and the doors are adorned with the Fat lever handle in the same colour from the Tom Dixon collection.

Interior designer Etiénne Richon from Détail Studio is the man behind this astonishing project. The biggest challenge he faced during this project, was to create a unique place that insinuated the feeling of being in space, but at the same time emphasized the shoe collection in the best possible way.

218 Curated collections Curated collections

Maintenance guide

maintaining high levels of hygiene, please follow the below instructions.

Maintaining stainless steel and brass

- along the structure (grinding/polishing
- A clean dust and grit-free cloth should be used to avoid scratching.
- Fingerprints, residue and other marks may be cleaned with soapy water or environmentally friendly detergent with a
- Always rinse off thoroughly with clean
- To complete the cleaning procedure dry/
- polishing, and when polishing apply pres-

- Do not use scouring powder, because it may scratch the surface.
- aggressive cleaning products to clean stainless steel surfaces. If such products are accidentally used, wash the surface with fresh water and clean with specia cleaners removing oxides and other
- Do not use cleaning agents used for cleaning silver.
- like steel wool.

Maintaining powder coated stainless steel

- use abrasive cleaning pads.
- Avoid all abrasive and aggressive
- Avoid ammoniated products. Avoid bleach.

Maintaining PVD coated stainless steel

- PVD coatings may fingerprint, this can be removed by washing in soap and
- water and dry.

 Coarse abrasives, files, or other hard objects must not be used against PVD stainless steel may deform.
- If a softer metal, such as a ring or key marks the surface, it is most likely the

Extra precaution; anti-bacterial coating For low traffic doors that requires extra

to optimal hygiene, d line offers a special anti-bacterial coating on our stainless steel

X-BAC® is a patented additive system that effectively eliminates a wide range of bacteria, viruses and fungi within 2-3 hours, with already great effects on the reduction of bacteria after 30 minutes. The coating maintaining extremely high levels of hygiene over a longer time period that exceeds normal industrial product lifecycles

continuous maintenance and cleaning of

Amplified hygiene has become an even greater factor when designing for the future. In d line we use the highest quality stainless steel because of its unparalleled performance in maintenance and hygiene.

d line is available in 40-plus markets across the world

We always name our collections after their designers, because without our designers, we simply wouldn't exist. And we work with more designers and architecture studios than what is represented in this book, including

Bjarke Ingels, Cubo, OneN, and more.

....

d line – Denmark Jyllingevej 59 2720 Copenhagen

T +45 72 17 01 38 E info@dline.com d line – United Kingdo 17 Key Business Park Kingsbury Road

T +44 (0) 121 373 4488

Birmingham B24 9PT

d line – Lithuania Basanaviciaus 44 56133 Kaisiadorys

T +370 682 35431

E service@dline.com

No. 200, Xingpu Road Suzhou Industrial Park China

T +0086 512 65071015 E service@dline.com

d line - China

d line is available in 40-plus markets across the world, and we maintain close links with our distributors to ensure they always have the very latest details of our products, both new and existing. Because of this, we have total confidence that each of those distributors can completely support you and your project with a full knowledge of our products and their possibilities.

We have hundreds of distributors all over the world, the latest list of which is always available at dline.com Explore the collections fully, via


dline.com

222 Curated collections Curated collections


Item no.: 14708002005

Description:Paper dispenser
Wall mounted, w/ lid, 285×300×123 mm
Satin stainless steel AISI 316


Collection: Knud Holscher







curated collections



dline